

GEORGE N. COPADIS, COMMISSIONER RICHARD J. LAVERS, DEPUTY COMMISSIONER ADMINISTRATIVE OFFICE 45 South Fruit Street Concord, NH 03301-4857



FIS 22-079 Withdrawn By Agency

February 10, 2022

The Honorable Karen Umberger, Chairman Fiscal Committee of the General Court State House Concord, NH 03301

Dear Chairman Umberger:

New Hampshire Employment Security (NHES) respectfully requests to withdraw item FIS 22-079 from the February 18, 2022 Fiscal Committee agenda.

Respectfully submitted,

Jungih Gomes

George N. Copadis Commissioner

NHES is a proud member of America's Workforce Network and NH Works. NHES is an Equal Opportunity Employer and complies with the Americans with Disabilities Act. Auxiliary Aids and Services are available on request of individuals with disabilities

FIS 22 082

Late Item





STATE OF NEW HAMPSHIRE DEPARTMENT of NATURAL and CULTURAL RESOURCES STATE COUNCIL on the ARTS

19 Pillsbury Street CONCORD, NEW HAMPSHIRE 03301

February 8, 2022

The Honorable Karen Umberger, Chairman Fiscal Committee of the General Court and His Excellency, Governor Christopher T. Sununu and the Honorable Executive Council State House Concord, New Hampshire 03301

REOUESTED ACTION

Pursuant to RSA 14:30-a, VI, the Department of Natural and Cultural Resources, NH State Council on the Arts, requests authorization to accept and expend American Rescue Plan Act (ARPA) funds in the amount of \$1,011,000 from the State of New Hampshire effective upon Fiscal Committee and Governor and Executive Council approvals through June 30, 2023. This is an allowable use of ARP FRF funds under Section 602 (c)(1)(A) to respond to the public health emergency or its negative economic impacts. 100% Federal Funds.

Funds are to be budgeted in the following account:

03-35-35-353510-24930000 - ARPA Grant DNCR Arts Council

| Class- Account | Class Description | FY22 Current Adjusted Authorized | Requested Action | Revised FY22 Adjusted Authorized |
|-------------------|-----------------------------|--|---------------------|--|
| 000-400338 | Federal Funds | (\$758,900) | (\$1,011,000) | (\$1,769,900) |
| | Total Revenue | (\$758,900) | (\$1,011,000) | (\$1,769,900) |
| 040-500800 | Indirect Costs | \$6,186 | \$10,000 | \$16,186 |
| 041-500801 | Audit Fund Set Aside | \$760 | \$1,000 | \$1,760 |
| 050-500109 | Personal Service Temp Appoi | \$39,994 | | \$39,994 |
| 060-500601 | Benefits | \$3,060 | | \$3,060 |
| 072-500575 | Grants Federal | \$708,900 | \$1,000,000 | \$1,708,900 |
| | Total Expenses | \$758,900 | \$1,011,000 | \$1,769,900 |

The following appropriation authorities are being requested:

Class 040 – Indirect Costs - Appropriation for recovery of eligible administrative support expenses estimated as 1% of total.

Class 041 - Audit Fund set Aside - Appropriation to pay for required audit fees.

Class 072 – Grants – Federal - Appropriation needed to pay competitive subgrants to nonprofit and forprofit performing arts venues.

EXPLANATION

The Save Our Granite Stages (SOGS) Fund was created in the Arts Council's budget by Chapter 91 of 2021 (HB2), Section 91:443, which amended RSA 19-A to add a new Section 15 creating the Fund. The Fund would make grants in FY2022 to nonprofit and for-profit New Hampshire performing arts venues that did **not** receive grants from the federal Shuttered Venue Operators Grant (SVOG) program, operated by the U.S. Small Business Administration. The language allows the state to direct to the Fund federal funds received by the state in response to the COVID-19 public health emergency. The fund is non-lapsing and sunsets at the end of Fiscal Year 2023.

The New Hampshire State Council on the Arts will create a competitive grant program for nonprofit and for-profit New Hampshire performing arts venues and/or performing arts production entities that did **not** receive grants from the federal SVOG program and are not majority-owned or controlled by a publicly traded corporation. "Performing arts venue" is defined as a nonprofit or for-profit facility that is **primarily** engaged in hosting live theatrical presentations or musical or other entertainment events that are seated, ticketed and open to the public, and "performing arts production entity," is defined as "an entity that is **primarily** engaged in producing live theatrical presentations at a fixed New Hampshire venue that are seated, ticketed and open to the public". The program will be open to New Hampshire venues seating 300 or fewer patrons meeting these criteria.

All direct program costs will be accounted for using activity 00FRF602PH3502A and all administrative and indirect costs will be accounted for using activity 00FRF602PH3502Z. Accounting classifications may be subject to technical changes at the discretion of the Department of Administrative Services' Division of Accounting Services

Key program details:

Eligibility –Small performing arts venues and/or performing arts production entities that operate independently at fixed New Hampshire locations such as municipal or other public venues.

- 1. New Hampshire nonprofit and for-profit performing arts venues, which are defined as "facilities primarily engaged in hosting live theatrical presentations or musical or other entertainment events that are seated, ticketed, and open to the public," and/or "performing arts production entities," defined as "an entity that is primarily engaged in producing live theatrical presentations at a fixed New Hampshire venue that are seated, ticketed and open to the public."
- 2. Venues must not be majority-owned or controlled by a publicly traded corporation.
- 3. Venues must not have received an award under the federal Shuttered Venue Operators Grant Program
- 4. Venues must have seating capacity of 300 or less (as considered by <u>SB132</u>).
- 5. Venues must be in good standing with NH Secretary of State.

Operation

1. Applicants would be able to apply through the State Council on the Arts for unrestricted operating support up to 70% of the eligible entity's COVID-related revenue loss from March 3, 2021 – December 31, 2021, which is calculated by subtracting gross receipts between March 3, 2021, and December 31, 2021, from gross receipts between March 3, 2019, and December 31, 2019.

- 2. Award amounts would be adjusted to account for other COVID-related funding received by the entity for 2021 expenses or revenue losses, including:
 - a. State of NH CARES Act CRF or American Rescue Plan Act (ARPA) funds (including funds administered by NH State Council on the Arts).
 - b. County or municipal CARES Act CRF or ARPA funded awards.
 - c. Federal Paycheck Protection Program (PPP) awards.

(--)

- d. Federal Economic Injury Disaster Loan (EIDL) or Advance.
- e. Other Federal CARES Act or ARPA programs entities may have received.
- f. Adjusted award amounts will be further subject to a pro rata share of the overall fund, to be determined based on all award recipients' gross receipts losses adjusted for COVID-19 assistance received from all sources, compared with the program allocation of \$1,000,000 and a cap of \$25,000 per entity (enabling up to 40 awards).

In the event Federal Funds become no longer available, General Funds will not be requested to support these expenditures.

Respectfully submitted,

ach Stevent

Sarah L. Stewart Commissioner

State of New Hampshire Department of Natural and Cultural Resources New Hampshire State Council on the Arts

FISCAL SITUATION

03-035-035-353510-24930000 Save Our Granite Stages DNCR Arts Council

| FY 22 Current Adjusted Authorized | \$758,900 |
|-----------------------------------|--------------------|
| Requested Action | <u>\$1,011,000</u> |
| FY 22 Revised Adjusted Authorized | \$1,769,900 |

FEE11'22 er 3:26 Paus



Lori A. Shibinette Commissioner

FIS 22 083

Late Item

STATE OF NEW HAMPSHIRE

DEPARTMENT OF HEALTH AND HUMAN SERVICES

OFFICE OF THE COMMISSIONER

129 PLEASANT STREET, CONCORD, NH 03301 603-271-9474 1-800-852-3345 Ext. 9474 Fax: 603-271-4230 TDD Access: 1-800-735-2964 www.dhhs.nh.gov

February 10, 2022

The Honorable Karen Umberger, Chairman Fiscal Committee of the General Court and

His Excellency, Governor Christopher T. Sununu and the Honorable Council State House Concord, NH 03301

REQUESTED ACTION

- 1. Pursuant to the provisions of RSA 14:30-a, VI, authorize the Department of Health and Human Services, Office of the Commissioner, to accept and expend the American Rescue Plan Act (ARPA), in the amount of \$1,763,253 effective upon Fiscal Committee and Governor and Executive Council approval through June 30, 2023 and further authorize the allocation of these funds in the accounts below. These funds will be used for the purchase of Hampstead Hospital, a 111-bed licensed and accredited hospital in Hampstead, New Hampshire to improve the State's ability to provide inpatient psychiatric, behavioral and substance use services. This is an allowable use of ARP FRF funds under Section 602 (c)(1)(A) to respond to the public health emergency or its negative economic impacts.1
- 2. Contingent upon approval of Requested Action #1, pursuant to RSA 124:15, authorize the Department of Health and Human Services to establish 6 full-time, non-classified positions effective upon Fiscal Committee and Governor and Executive Council approval through June 30, 2023.

¹ All direct program costs will be accounted for using activity 00FRF602PH9507A and all administrative and indirect costs will be accounted for using activity 00FRF602PH9507Z. Accounting classifications may be subject to technical changes at the discretion of the Department of Administrative Services' Division of Accounting Services.

His Excellency, Governor Christopher T. Sununu and the Honorable Council

Page 2

05-95-95-957510-24380000 HEALTH AND SOCIAL SERVICES, DEPT OF HEALTH AND HUMAN SVCS, HAMPSTEAD HOSPITAL, HAMPSTEAD PURCHASE

| Class/Object | Class Title | Current Authorized Budget | | | Requested Change | | Adjusted Budget | |
|--------------|---|---------------------------------|------------|----|---------------------|-----|--------------------|--|
| Revenue | | | | | | | | |
| 000-400338 | Federal Funds | \$ | 15,117,252 | \$ | 1,763,253 | \$1 | 6,880,505 | |
| | Total Revenue: | \$ | 15,117,252 | \$ | 1,763,253 | \$1 | 6,880,505 | |
| Expense | | | | | | | | |
| 016-500141 | Salary Non Class Employees | \$ | - | \$ | 765,154 | \$ | 765,154 | |
| 027-582703 | Transfers to DoIT | \$ | - | \$ | 200,000 | \$ | 200,000 | |
| 033-500150 | Land Acquisitions and Easement | \$ | 13,000,000 | \$ | 20,000 | \$1 | 3,020,000 | |
| 033-500150 | Land Acquisitions and Easement | \$ | 2,000,000 | \$ | ¥ | \$ | 2,000,000 | |
| 041-500801 | Audit Set Aside | \$ | 15,102 | \$ | 1,762.00 | \$ | 16,864 | |
| 060-500612 | Benefits | \$ | - | \$ | 366,337 | \$ | 366,337 | |
| 085-588514 | Inter-Agency Transfers out of Federal Funds | \$ | 73,900 | \$ | - | \$ | 73,900 | |
| 085-588520 | Inter-Agency Transfers out of Federal Funds | \$ | - | \$ | 300,000 | \$ | 300,000 | |
| 103-502507 | Contracts for Operational Services | \$ | 28,250 | \$ | 110,000 | \$ | 138,250 | |
| | Total Expense: | \$ | 15,117,252 | \$ | 1,763,253 | \$1 | 6,880,505 | |

EXPLANATION

Hampstead Hospital has served an important role as New Hampshire has adapted its behavioral health system to meet population needs across the lifespan. This includes moving pediatric services outside of the New Hampshire Hospital campus to ensure appropriate focus on child-specific treatment needs while allowing more treatment and space options for transitional and supported housing for New Hampshire Hospital's adult patients. Through its contract with DHHS, Hampstead Hospital has been an important partner in addressing the needs of children.

This item is to budget additional costs that had not been calculated as of the submittal of the initial purchase document. The change includes the purchase of title insurance, the initial costs for the electronic medical record system, the legal fees incurred by the Attorney General's Office, conducting a condition analysis of the building as well as other miscellaneous inspections and the standing up of non-classified positions as a temporary solution until unclassified positions are created by the legislature.

Funds will be budgeted as follows:

Class 016-500141 Salary Non Class Employees

The following positions are being budgeted, based on the maximum of an expected unclassified pay level. This is for 12 months of expenditures, as it is expected that some of these positions will be hired prior to acquisition completion, and that the unclassified position establishment will take several months into FY23.

The Honorable Ken Weyler, Chairman Fiscal Committee of the General Court

His Excellency, Governor Christopher T. Sununu and the Honorable Council

Page 3

| Page 3 | |
|--------------------------|-------------------|
| Chief Executive Officer | PP (\$165,282.00) |
| Chief Operations Officer | HH (119,184.00) |
| Chief Financial Officer | II (\$126,048.00) |
| Compliance Officer | HH(\$119,184.00) |
| General Counsel | II (\$126,048.00) |
| Contract Manager | GG(\$109,408.00) |

Class 027-582703 Transfers to DoIT

These funds will be used for the initial costs to have Hampstead use the same Electronic Health Record (EHR) as New Hampshire Hospital. This is necessary to ensure the billing functions are transferable skills between NHH and Hampstead Hospital.

Class 041-500801 Audit Set Aside

As required by Department of Administrative Services

Class 060-500612, Benefits

Benefits for the positions budgeted in class 016.

Class 085-588520, Inter-Agency Transfers out of Federal Funds

These funds will be used to pay for contracted costs incurred by the Department of Justice.

Class 103-502507, Contracts for Operational Services

An inspection of the building is required, called a 'Facility Assessment.' This assessment will include a team of design professionals visiting the building to assess the structure, envelope, MEP systems, site, etc. The result will be a report compiling all their gathered data on existing conditions and the buildings' suitability for the continued use. The estimated cost for this assessment is up to \$100,000. There are additional miscellaneous inspections that are expected to be conducted, like a septic inspection.

This item does not include any funding for operating the facility. A separate item will be presented for the operating budget. In order to design an effective and appropriate operating budget for the facility, the Department is actively reviewing financial reports, Medicare Cost Reports, contract needs, and general operating requirements. As the facility was not state-run previously, there are many implications relative to state finance and procurement law that must be considered, and as such the Department is working diligently to resolve these questions and be able to bring forth an operating budget for the facility. The Honorable Karen Umberger, Chairman Fiscal Committee of the General Court

His Excellency, Governor Christopher T. Sununu and the Honorable Council Page 4

The following information is provided in accordance with the Comptroller's instructional memorandum dated September 21, 1981.

1) List of personnel involved:

> Chief Executive Officer, Chief Operations Officer, Chief Financial Officer, Compliance Officer, General Counsel, Contract Manager

2) Nature, Need, and Duration:

> The positions are being budgeted, based on the maximum of an expected unclassified pay level. This is for 12 months of expenditures, as it is expected that some of these positions will be hired prior to acquisition completion, and that the unclassified position establishment will take several months into FY23.

3) Relationship to existing agency programs:

> These leadership positions will work in partnership with Hampstead Hospital leadership (executed by a third party vendor) for determining strategic direction and oversight of day-to-day operations of the Hospital, a similar model used at New Hampshire Hospital.

4) Has a similar program been requested of the legislature and denied?

> No. However, SB 430 requests establishment of new positions at Hampstead Hospital for inpatient treatment of children's behavioral health.

5) Why wasn't funding included in the agency's budget request?

The opportunity to purchase Hampstead Hospital happened after the budget was completed.

Can portions of the grant funds be utilized? 6)

This request is for ARPA funds.

7) Estimate the funds required to continue this position(s):

The operating budget is still be constructed.

Area served: Statewide

Source of funds: These funds are 100% Federal

Respectfully submitted,

all

Lori A. Shibinette For Commissioner

FIS 22 084



Late Item

STATE OF NEW HAMPSHIRE

DEPARTMENT OF HEALTH AND HUMAN SERVICES

OFFICE OF THE COMMISSIONER

Lori A. Shibinette Commissioner

129 PLEASANT STREET, CONCORD, NH 03301 603-271-9474 1-800-852-3345 Ext. 9474 Fax: 603-271-4230 TDD Access: 1-800-735-2964 www.dhhs.nh.gov

February 2, 2022

The Honorable Karen Umberger, Chairman Fiscal Committee of the General Court and

His Excellency, Governor Christopher T. Sununu and the Honorable Council State House Concord, NH 03301

REQUESTED ACTION

Pursuant to the provisions of RSA 14:30-a, VI, authorize the Department of Health and Human Services, Office of the Commissioner, to accept and expend federal funds from the American Rescue Plan Act (ARPA), in the amount of \$300,300 effective upon Fiscal Committee and Governor and Executive Council approval through June 30, 2023 and further authorize the allocation of these funds in the account below. These funds will be used for the Department to provide a wage enhancement for Licensed Nursing Assistants (LNAs) at Glencliff Home (GH). This is an allowable use of ARP FRF funds under Section 602 (c)(1)(A) to respond to the public health emergency or its negative economic impacts.100% Federal Funds.

05-095-940010-24650000¹ HEALTH AND SOCIAL SERVICES, DEPT OF HEALTH AND HUMAN SERVICES, HHS: NEW HAMPSHIRE HOSPITAL, NEW HAMPSHIRE HOSPITAL, ARPA DHHS FISCAL RECOVERY FUNDS

| Class/Obj | Class Title | Current Modified Budget | Increase (Decrease) Amount | Revised Modified Budget |
|------------|-------------------------------------|----------------------------|----------------------------------|-------------------------------|
| 000-400338 | Federal Funds | \$73,522,293. | \$300,300 | \$73,822,593 |
| | General Funds | | | |
| | Total Revenue | | | |
| 010-500100 | Personal Services | \$0 | \$245,500 | \$245,500 |
| 020-500200 | Current Expense | \$1 | \$0 | \$1 |
| 030-500301 | Equipment New/Replacement | \$1 | \$0 | \$1 |
| 040-500800 | Indirect Costs | \$2,121,473 | \$0 | \$2,121,473 |
| 041-500801 | Audit Fund Set Aside | \$52,181 | \$300 | \$52,481 |
| 042-500620 | Additional Fringe Benefits | \$8,733 | \$0 | \$8,733 |
| 046-500462 | Consultants | \$1 | \$0 | \$1 |
| 047-500240 | Own Forces Maintenance (Bldg-Grnds) | \$1 | \$0 | \$1 |
| 048-500226 | Contract Repairs;Bldg. Grounds | \$1 | \$0 | \$1 |

¹ All direct program costs will be accounted for using activity 00FRF602PH9520A and all administrative and indirect costs will be accounted for using activity 00FRF602PH9520Z. Accounting classifications may be subject to technical changes at the discretion of the Department of Administrative Services' Division of Accounting Services.

The Honorable Karen Umberger, Chairman Fiscal Committee of the General Court

His Excellency, Governor Christopher T. Sununu and the Honorable Council

Page 2

| | Total Expenses | \$73,522,293 | \$300,300 | \$73,822,593 |
|------------|--------------------------------|--------------|-----------|--------------|
| 103-502507 | Contracts for Operational Svcs | \$11,771,224 | \$0 | |
| 102-500731 | Contracts for Program Services | \$59,343,634 | \$0 | |
| 060-500601 | Benefits | \$126,251 | \$54,500 | |
| 059-500117 | Temp Full Time | \$98,792 | \$0 | \$98,792 |

EXPLANATION

Throughout the COVID-19 pandemic, Long-term care facilities have struggled to maintain appropriate levels of staffing to care for their patients, and in recent months, with funding provided by the State of New Hampshire, new wage and benefit programs are being renewed and offered by a variety of long-term care facilities in the state of New Hampshire. Glencliff Home has lost numerous staff to these programs. Glencliff Home's LNA vacancy rate is 18% for funded positions (40% for authorized positions) causing the Department to invest heavily in high-cost travel-Nurse and travel-LNA contracts to maintain safe and effective operations, but this is not a sustainable model. Furthermore, the Department is concerned additional vacancies may occur as staff pursue employment at facilities initiating similar benefit programs to the one being proposed. Even a small change in staffing at Glencliff Home could result in a significant impact in operations, and will likely result in the facility further reducing census to ensure appropriate and safe care standards are maintained.

The funds are to be budgeted as follows:

Class 010 - The funds will be used to provide a 16-week enhancement for LNAs at GH.

Class 041 - The funds will be used to pay for audit fund set aside per State requirement.

Class 060 - The funds will be used to cover payroll taxes associated with the overtime incurred.

Area served: Statewide

Source of funds: These funds are 100% Federal.

In the event that Federal Funds become no longer available, General Funds will not be requested to support this program.

Respectfully submitted,

hire

Lori A. Shibinette Commissioner



Lori A. Shibinette Commissioner

Kerrin A. Rounds Chief Financial Officer

FIS 22 085

Late Item

STATE OF NEW HAMPSHIRE

DEPARTMENT OF HEALTH AND HUMAN SERVICES

FINANCIAL SERVICES

129 PLEASANT STREET, CONCORD, NH 03301-3857 603-271-9546 1-800-852-3345 Ext. 9546 TDD Access: 1-800-735-2964 www.dhhs.nh.gov

February 11, 2022

The Honorable Karen Umberger, Chairman Fiscal Committee of the General Court State House Concord, NH 03301

Re: INFORMATIONAL ITEM: Health and Human Services Statistics SFY22

Informational Item

The Department of Health and Human Services (DHHS) hereby submits as an information item that includes the Department's caseload information through December 31, 2021 (SFY 21).

The current projected FY22 Lapse is \$20,000,000 of general fund expenditure lapse. This lapse may be reduced to satisfy budget reduction requirements for the salary and benefits reductions. Revenue lapses are not able to be estimated at this time. The Department is in process of trying to implement software to better estimate revenue lapse and we hope to have it in place for the FY 24/25 biennium. We anticipate at least one more department wide transfer before 6/30/22. I don't expect the transfer to impact the current lapse estimate.

DEPARTMENT OF HEALTH AND HUMAN SERVICES

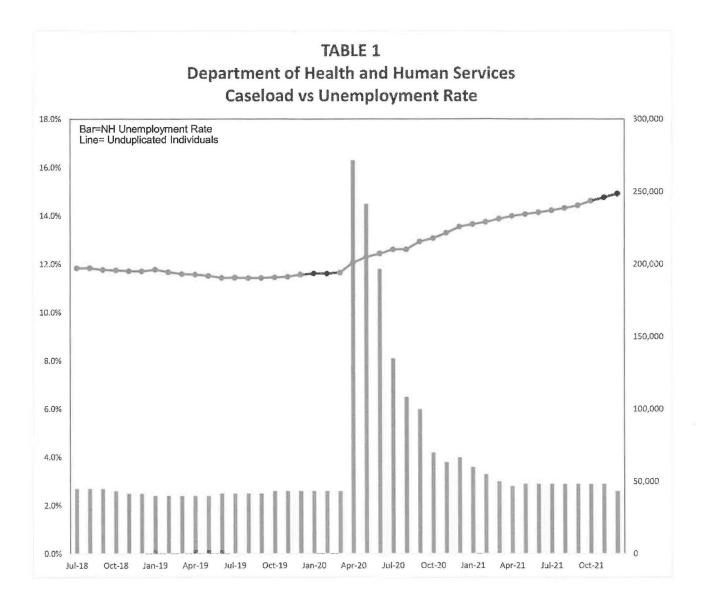


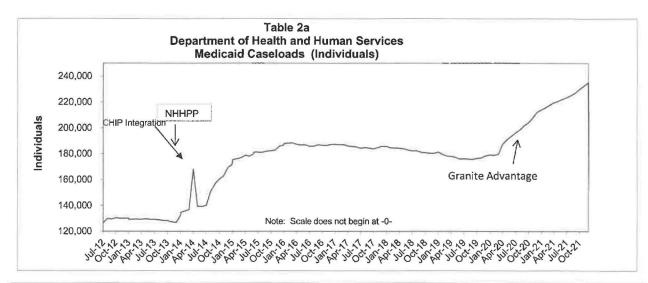
OPERATING STATISTICS DASHBOARD

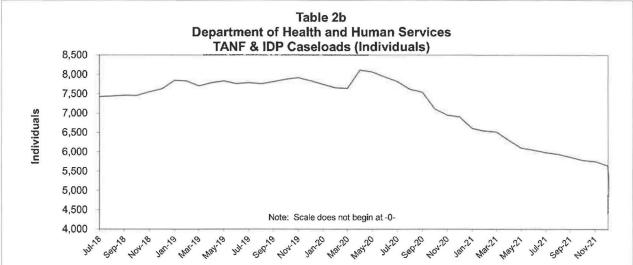
Fiscal Meeting February 2022

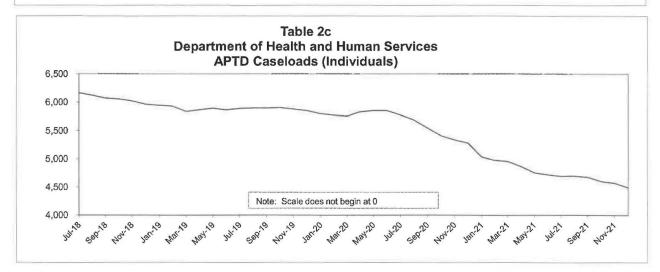
SFY22

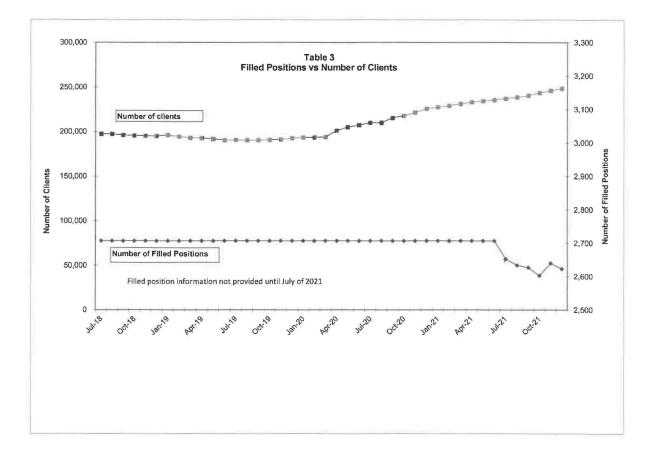
Data/Caseloads as of 12/31/21 Except for SUD as of 10/31/21











4-Children Services

| | A | В | C | D | E | F | G |
|------------|---|------------|--|--------------------------|--------------------------|----------------|-------------------------|
| 1 | | | Department of | Table 4 Health and Hu | man Services | | |
| 3 | | | and the second se | erating Statisti | | | |
| 4 | | | | ildren In Servic | | | |
| 5 | | | | | | 1 | |
| 6 | | DCYF | DCYF | Family Foster | B | Child Care | 01.11.0 |
| 7 | | Referrals | Assessments | Care | Residential Placement | Employment | Child Care Wait List |
| 8 | | | Closed | Placement | Placement | Related | wait List |
| 9 | | Actual | Actual | Actual | Actual | Actual | Actual |
| 118 | Jul-18 | 1,289 | 935 | 1,080 | 369 | 5,334 | 0 |
| 119 | Aug-18 | 1,362 | 1,133 | 1,098 | 361 | 5,218 | 0 |
| 120 | Sep-18 | 1,513 | 685 | 1,043 | 337 | 5,176 | 0 |
| 121 | Oct-18 | 1,757 | 810 | 1,064 | 355 | 5,007 | 0 |
| 122 | Nov-18 | 1,472 | 732 | 1,037 | 371 | 4,769 | 0 |
| 123 | Dec-18 | 1,406 | 800 | 1,036 | 370 | 4,770 | 0 |
| 124 | Jan-19 | 1,618 | 813 | 1,021 | 371 | 4,832 | 0 |
| 125 | Feb-19 | 1,371 | 883 | 995 | 372 | 4,838 | 0 |
| 126 | Mar-19 | 1,543 | 998 | 1,014 | 382 | 4,897 | 0 |
| 127 | Apr-19 | 1,586 | 1,133 | 995 | 388 | 4,910 | 0 |
| 128 | May-19 | 1,816 | 829 | 993 | 388 | 4,816 | 0 |
| 129 | Jun-19 | 1,398 | 798 | 979 | 387 | 4,858 | 0 |
| 130 | Jul-19 | 1,232 | 1,046 | 977 955 | 372 | 4,744 | 0 |
| 131 132 | Aug-19 Sep-19 | 1,205 | 821 | 939 | 375 358 | 4,604 | 0 |
| 132 | Oct-19 | 1,037 | 930 | 939 | 358 | 4,648 | 0 |
| 134 | Nov-19 | 1,734 | 818 | 934 | 356 | 4,440 | 0 |
| 135 | Dec-19 | 1,343 | 903 | 969 | 350 | 4,209 | 0 |
| 136 | Jan-20 | 1,719 | 1,113 | 942 | 359 | 4,184 | 0 |
| 137 | Feb-20 | 1,347 | 1,123 | 937 | 366 | 4,217 | 0 |
| 138 | Mar-20 | 1,301 | 1,368 | 950 | 371 | 4,361 | 0 |
| 139 | Apr-20 | 1,021 | 1,240 | 934 | 351 | 4,255 | 0 |
| 140 | May-20 | 1,219 | 705 | 924 | 337 | 4,217 | 0 |
| 141 | Jun-20 | 1,254 | 705 | 937 | 337 | 4,357 | 0 |
| 142 | Jul-20 | 1,311 | 695 | 919 | 328 | 4,020 | 0 |
| 143 | Aug-20 | 1,215 | 636 | 923 | 327 | 3,663 | 0 |
| 144 | Sep-20 | 1,453 | 693 | 923 | 322 | 3,618 | 0 |
| 145 | Oct-20 | 1,517 | 748 | 934 | 317 | 3,462 | 0 |
| 146 | Nov-20 | 1,370 | 640 | 915 | 308 | 3,314 | 0 |
| 147 | Dec-20 | 1,280 | 767 | 909 | 303 | 3,291 | 0 |
| 148 | Jan-21 | 1,502 | 716 720 | 582 | 291 301 | 3,303 | 0 |
| 149 150 | Feb-21 Mar-21 | 1,298 | 917 | 887 899 | 301 | 3,184 3,281 | 0 |
| 150 | Apr-21 | 1,554 | 885 | 919 | 301 | 3,226 | 0 |
| 152 | May-21 | 1,616 | 863 | 897 | 301 | 3,252 | 0 |
| 153 | Jun-21 | 1,489 | 1.036 | 001 | 001 | 3,308 | 0 |
| 154 | Jul-21 | 1,406 | 905 | 812 | 286 | 3,439 | 0 |
| 155 | Aug-21 | 1,406 | 905 | 791 | 290 | 3,403 | 0 |
| 156 | Sep-21 | 1,670 | 699 | 783 | 286 | 3,447 | 0 |
| 157 | Oct-21 | 1,651 | 768 | 804 | 285 | 3,229 | 0 |
| 158 | Nov-21 | 1,597 | 762 | 811 | 291 | 3,085 | 0 |
| 159 | Dec-21 | 1,469 | 846 | 854 | 289 | 3,011 | 0 |
| 166 | | | | | | | |
| 167 | And and a subscription of the subscription of | | and the second division of the second divisio | INUAL AVERA | | | |
| 168 | SFY11 | 1,140 | 743 | 630 | 415 | 4,833 | 1,178 |
| 169 | SFY12 | 1,189 | 771 | 596 | 322 | 5,043 | 0 |
| | SFY13 | 1,177 | 745 | 606 | 321 | 5,180 | 0 |
| | SFY14 | 1,200 | 719 | 551 | 309 | 5,450 | 0 |
| | SFY15 | 1,261 | 764 | 537 | 310 | 5,479 | 0 |
| | SFY16 | 1,235 | 968 | 641 | 327 | 5,658 | 0 |
| | SFY17 | 1,322 | 815 | 847 | 342 | 5,070 | 0 |
| - | SFY18 | 1,501 | 936 | 1,052 | 365 | 5,066 | 0 |
| | SFY19 | 1,511 | 879 | 1,030 | 371 | 4,952 | 0 |
| | SFY20 | 1,377 | 959 | 946 | 358 | 4,376 3,410 | 0 |
| | SFY21 SFY22-YTD | 1,446 | 776 | 882 809 | 310 288 | 3,410 | 0 |
| | Source of D | | 014 | 009 | 200 | 0,209 | 0 |
| 180 | Column | ald | 1 | | | | |
| 182 | B | DCYF SEV M | anagement Databa | se Report. Brid | laes | | |
| 183 | C | | ment Supervisory | | | | |
| 184 | D | | ment authorization | | | ted. | |
| 185 | E | | nent authorization | | | | |
| 186 | F | | diture Report, NH | | | | |
| 187 | G | | ait List Screen: Ne | | | 1 | |
| 188 | | | e Day Query - Bed | | v davs in mon | th | |

Table 5 Department of Health and Human Services Operating Statistics DCYF- CHILD PROTECTION SOCIAL WORKERS - STAFFING UPDATE

| | | ASSES | SMENT WC | RKERS | | | FAMILY S | ERVICE W | ORKERS | | | | INT | AKE WORK | ERS | |
|--------|--------------------------|------------------------|------------------|-------|-----------------------|--------------------------|------------------------|------------------|--------|-----------------------|---------|---------------------------------------|------------------------|------------------|------|-----------------------|
| SFY 20 | Positions/ Authorized | Staff with Cases | CORE training | FMLA | Vacant/ Transition | Positions/ Authorized | Staff with Cases | CORE training | FMLA | Vacant/ transition | Positio | | Staff with Cases | CORE training | FMLA | Vacant/ Transition |
| Jul-19 | 141 | 85 | 21 | 6 | 29 | 116 | 85 | 4 | 3 | 24 | 13 | | 13 | 0 | 0 | 0 |
| Aug-19 | 141 | 87 | 22 | 4 | 28 | 116 | 88 | 3 | 0 | 25 | 13 | | 13 | 0 | 0 | 0 |
| Sep-19 | 141 | 83 | 28 | 3 | 27 | 116 | 83 | 6 | 1 | 26 | 13 | | 13 | 0 | 0 | 0 |
| Oct-19 | 141 | 81 | 34 | 0 | 26 | 116 | 78 | 16 | 2 | 20 | 13 | 5 | 13 | 0 | 0 | 0 |
| Nov-19 | 141 | 86 | 31 | 1 | 23 | 116 | 77 | 17 | 1 | 21 | 13 | 122 | 13 | 0 | 0 | 0 |
| Dec-19 | 141 | 93 | 23 | 1 | 24 | 116 | 75 | 19 | 1 | 21 | 13 | · · · · · · · · · · · · · · · · · · · | 13 | 0 | 0 | 0 |
| Jan-20 | 141 | 93 | 23 | 1 | 24 | 116 | 75 | 21 | 3 | 17 | 13 | | 13 | 0 | 0 | 0 |
| Feb-20 | 141 | 89 | 25 | 2 | 25 | 116 | 78 | 24 | 2 | 12 | 13 | | 13 | 0 | 0 | 0 |
| Mar-20 | 141 | 87 | 33 | 1 | 20 | 116 | 80 | 27 | 0 | 9 | 13 | | 12 | 0 | 0 | 1 |
| Apr-20 | 141 | 85 | 33 | 3 | 20 | 116 | 80 | 24 | 1 | 11 | 13 | Sec | 11 | 0 | 1 | 1 |
| May-20 | 141 | 91 | 29 | 4 | 17 | 116 | 87 | 20 | 1 | 8 | 13 | | 13 | 0 | 0 | 0 |
| Jun-20 | 141 | 93 | 32 | 5 | -11 | 116 | 85 | 20 | 2 | 9 | 13 | | 13 | 0 | 0 | 0 |
| _ | | | | | | 1 | | | | | | | | | | |
| | Positions/ | Staff with | CORE | | Vacant/ | Positions/ | Staff with | CORE | | Vacant/ | Positio | ons/ | Staff with | CORE | | Vacant/ |
| SFY 21 | Authorized | Cases | training | FMLA | Transition | Authorized | Cases | training | FMLA | transition | Author | ized | Cases | training | FMLA | Transition |
| Jul-20 | 162 | 101 | 30 | 3 | 28 | 122 | 86 | 21 | 1 | 14 | 13 | 1 | 13 | 0 | 0 | 0 |
| Aug-20 | 162 | 95 | 34 | 3 | 30 | 122 | 83 | 18 | 2 | 19 | 13 | | 13 | 0 | 0 | 0 |
| Sep-20 | 162 | 100 | 27 | 3 | 32 | 122 | 82 | 22 | 3 | 15 | 13 | | 12 | 0 | 0 | 1 |
| Oct-20 | 162 | 100 | 30 | 2 | 30 | 122 | 82 | 18 | 3 | 19 | 13 | - | 11 | 0 | 0 | 2 |
| Nov-20 | 162 | 100 | 31 | 1 | 30 | 122 | 78 | 18 | 1 | 25 | 13 | | 12 | 0 | 0 | 1 |
| Dec-20 | 162 | 111 | 21 | 1 | 29 | 122 | 85 | 13 | 2 | 22 | 13 | | 13 | 0 | 0 | 0 |
| Jan-21 | 162 | 111 | 24 | 1 | 26 | 122 | 84 | 15 | 4 | 19 | 13 | | 13 | 0 | 0 | 0 |
| Feb-21 | 162 | 110 | 22 | 3 | 27 | 122 | 85 | 17 | 3 | 17 | 13 | | 13 | 0 | 0 | 0 |
| Mar-21 | 161 | 111 | 26 | 3 | 21 | 122 | 85 | 18 | 4 | 15 | 14 | | 12 | 1 | 0 | 1 |
| Apr-21 | 161 | 107 | 26 | 5 | 23 | 122 | 84 | 17 | 3 | 18 | 14 | | 12 | 1 | 0 | 1 |
| May-21 | 161 | 135 | 31 | 6 | 26 | 122 | 110 | 16 | 4 | 12 | 14 | | 12 | 1 | 0 | 1 |
| Jun-21 | | | | | | | | | | | | | | | | |
| | | - | | | | | | | | | | | | | | |
| SFY 22 | Positions/ Authorized | Staff with Cases | CORE training | FMLA | Vacant/ Transition | Positions/ Authorized | Staff with Cases | CORE training | FMLA | Vacant/ transition | Positio | | Staff with Cases | CORE training | FMLA | Vacant/ Transition |
| Jul-21 | | 101 | | | 07 | 100 | - 111 | 47 | | | | | - 11 | - | - | - |
| Aug-21 | 161 | 134 | 22 | 1 | 27 | 122 | 111 | 17 | 3 | 11 | 14 | | 14 | 0 | 0 | 0 |
| Sep-21 | 161 | 137 | 26 | 2 | 24 | 122 | 109 | 16 | 2 | 13 | 14 | | 14 | 0 | 0 | 0 |
| Oct-21 | | | | | | - | | | | | | | | | | |
| Nov-21 | | | | | | | | | | | | | | | | |
| Dec-21 | | | | | | | | | | | | | | | | |

Note: the newly authorized positions (20) budgeted in SFY18 are reflected in the counts above as authorized and vacant as they are currently being established & activated by DOP (July and August)

Note: Assessment workers include statewide assessment team workers, but does not include SIU; Family service workers are all workers that carry a caseload, it does not include Resource workers.

| TABLE 6 |
|---|
| Department of Health and Human Services |
| Operating Statistics |
| DCYF- Sununu Youth Services Center Census |

| | Average | ADC | ADC | |
|--------|---------|-----------|----------|------------|
| SFY 19 | Daily | Committed | Detained | Admissions |
| | Census | Youth | Youth | |
| Jul-18 | 36 | 29 | 7 | 12 |
| Aug-18 | 33 | 29 | 4 | 8 |
| Sep-18 | 31 | 25 | 6 | 15 |
| Oct-18 | 28 | 22 | 6 | 13 |
| Nov-18 | 24 | 21 | 3 | 13 |
| Dec-18 | 25 | 20 | 5 | 7 |
| Jan-19 | 24 | 20 | 4 | 13 |
| Feb-19 | 24 | 19 | 5 | 14 |
| Mar-19 | 27 | 18 | 9 | 17 |
| Apr-19 | 25 | 17 | 8 | 13 |
| May-19 | 23 | 17 | 6 | 11 |
| Jun-19 | 22 | 17 | 5 | 9 |

| | Average | ADC | ADC | |
|--------|---------|-----------|----------|------------|
| SFY 20 | Daily | Committed | Detained | Admissions |
| | Census | Youth | Youth | |
| Jul-19 | 20 | 16 | 4 | 8 |
| Aug-19 | 16 | 13 | 3 | 7 |
| Sep-19 | 14 | 10 | 4 | 15 |
| Oct-19 | 14 | 10 | 4 | 7 |
| Nov-19 | 13 | 8 | 5 | 8 |
| Dec-19 | 13 | 7 | 6 | 6 |
| Jan-20 | 21 | 11 | 10 | 19 |
| Feb-20 | 23 | 11 | 12 | 13 |
| Mar-20 | 20 | 10 | 10 | 4 |
| Apr-20 | 16 | 9 | 7 | 8 |
| May-20 | 18 | 10 | 8 | 5 |
| Jun-20 | 17 | 10 | 7 | 6 |

| | Average | ADC | ADC | |
|--------|---------|-----------|----------|------------|
| SFY 21 | Daily | Committed | Detained | Admissions |
| | Census | Youth | Youth | |
| Jul-20 | 12 | 6 | - 6 | 9 |
| Aug-20 | 14 | 6 | 8 | 12 |
| Sep-20 | 14 | 7 | 7 | 8 |
| Oct-20 | 11 | 5 | 6 | 3 |
| Nov-20 | 11 | 6 | 5 | 6 |
| Dec-20 | 10 | 5 | 5 | 6 |
| Jan-21 | 9 | 5 | 4 | 9 |
| Feb-21 | 13 | 6 | 7 | 12 |
| Mar-21 | 16 | 6 | 10 | 18 |
| Apr-21 | 14 | 5 | 8 | 7 |
| May-21 | 12 | 5 | 7 | 5 |
| Jun-21 | | | | |

| | Average | ADC | ADC | |
|--------|---------|-----------|----------|------------|
| SFY 22 | Daily | Committed | Detained | Admissions |
| | Census | Youth | Youth | |
| Jul-21 | 11 | 4 | 7 | |
| Aug-21 | 12 | 4 | 8 | 5 |
| Sep-21 | 13 | 7 | 6 | 11 |
| Oct-21 | 11 | 7 | 4 | 4 |
| Nov-21 | 12 | 10 | 2 | 11 |
| Dec-21 | 13 | 9 | 4 | 10 |

"ADC" = Average Daily Census

7-Social Services

| _ | A | В | С | D | E | F | G | H | I J | K | L |
|----------|------------------|--|----------------|-----------------------------------|----------------|------------------|------------------|------------------|------------|--------------|----------|
| 1 | | | B | Table 7 | | | | | | | |
| 2 | | | | t of Health and Operating Stat | | ices | | | | | |
| 4 | | | | Social Servi | | | | | - | 1 | - |
| 5 | | 1 | | Social Servi | Les | | 1 | | | | - |
| 6 | | I | | | | Child Supp | ort Cases | | | | |
| 7 | | TANF & Interim | APTD | SNAP | Current | Former | Never | Total | | | |
| 8 | | Disabled Parents | Persons | Persons | Cases | Cases | Cases | Cases | | | |
| 9 | | Actual | Actual | Actual | Actual | Actual | Actual | Actual | | | |
| 18 | Jul-18 | 7,425 | 6,163 | 84,338 | 4,608 | 16,835 | 16,380 | 37,823 | | | |
| 19 | Aug-18 | 7,440 | 6,121 | 83,632 | 4,556 | 16,849 | 16,462 | 37,867 | | | |
| 20 | Sep-18 | 7,461 | 6,070 | 82,277 | 4,677 | 16,674 | 16,402 | 37,753 | | | |
| 21 | Oct-18 | 7,454 | 6,057 | 79,947 | 4,591 | 16,718 | 16,402 | 37,711 | | | 1 |
| 22 | Nov-18 | 7,551 | 6,022 | 79,319 | 4 500 | 15 274 | 17 707 | 27 600 | Not Availa | ible, syster | n change |
| 23 24 | Dec-18 Jan-19 | 7,630 | 5,963 5,941 | 78,169 78,683 | 4,589 | 15,374 | 17,727 | 37,690 0 | | | |
| 25 | Feb-19 | 7,831 | 5,931 | 77,613 | 4,675 | 15,291 | 17,782 | 37,748 | | | - |
| 26 | Mar-19 | 7,705 | 5,835 | 76,805 | 4,822 | 15,162 | 17,911 | 37,895 | | | - |
| 27 | Apr-19 | 7,785 | 5,865 | 76,197 | 4,768 | 15,162 | 17,963 | 37,893 | | - | |
| 28 | May-19 | 7,834 | 5,891 | 75,478 | 4,804 | 15,096 | 17,953 | 37,853 | | | |
| 29 | Jun-19 | 7,761 | 5,860 | 74,440 | 4,861 | 15,014 | 17,978 | 37,853 | | | |
| 30 | Jul-19 | 7,788 | 5,889 | 73,970 | 4,717 | 15,078 | 17,865 | 37,660 | | | |
| 31 | Aug-19 | 7,758 | 5,895 | 73,959 | 4,819 | 14,893 | 17,738 | 37,450 | | | - |
| 32 | Sep-19 | 7,812 | 5,893 | 73,673 | 4,698 | 14,922 | 17,462 | 37,082 | | | 1 |
| 33 | Oct-19 Nov 10 | 7,878 | 5,902 | 73,666 | 4,775 | 14,821 | 17,294 | 36,890 | | - | |
| 34 35 | Nov-19 Dec-19 | 7,912 7,836 | 5,878 5,850 | 73,084 72,635 | 4,855 4,679 | 14,665 14,596 | 17,186 16,924 | 36,706 36,199 | | | - |
| 36 | Jan-20 | 7,742 | 5,794 | 72,655 | 4,679 | 14,390 | 16,780 | 35,910 | | | 1 |
| 37 | Feb-20 | 7,653 | 5,772 | 72,096 | 4,657 | 14,404 | 16,696 | 35,757 | | | |
| 38 | Mar-20 | 7,635 | 5,753 | 72,139 | 4,618 | 14,409 | 16,610 | 35,637 | | | |
| 39 | Apr-20 | 8,107 | 5,828 | 77,455 | 4,808 | 14,095 | 16,454 | 35,357 | | | |
| 40 | May-20 | 8,063 | 5,852 | 77,965 | 4,820 | 13,943 | 16,305 | 35,068 | | | |
| 41 | Jun-20 | 7,937 | 5,852 | 72,263 | 4,669 | 13,915 | 16,161 | 34,745 | | | |
| 42 | Jul-20 | 7,814 | 5,771 | 69,898 | 4,601 | 13,869 | 16,048 | 34,518 | | | |
| 43 | Aug-20 | 7,612 | 5,686 | 69,700 | 4,492 | 13,768 | 15,923 | 34,183 | | | |
| 44 | Sep-20 | 7,542 | 5,543 | 69,992 | 4,392 | 13,722 | 15,753 | 33,867 | | | |
| 45 | Oct-20 | 7,106 | 5,407 5,337 | 70,292 | 4,341 | 13,714 | 15,712 15,608 | 33,767 | - | | |
| 46 | Nov-20 Dec-20 | 6,951 6,906 | 5,277 | 70,109 70,222 | 4,219 4,074 | 13,748 13,779 | 15,515 | 33,575 33,368 | | | |
| 48 | Jan-21 | 6,605 | 5,032 | 68,883 | 4,074 | 13,705 | 15,494 | 33,282 | | - | - |
| 49 | Feb-21 | 6,543 | 4,975 | 68,595 | 4,037 | 13,692 | 15,445 | 33,174 | | | - |
| 50 | Mar-21 | 6,511 | 4,953 | 69,748 | 3,945 | 13,703 | 15,387 | 33,035 | | - | |
| 51 | Apr-21 | 6,300 | 4,863 | 69,005 | 3,868 | 13,652 | 15,345 | 32,865 | | | |
| 52 | May-21 | 6,100 | 4,750 | 68,912 | 3,854 | 13,555 | 15,310 | 32,719 | | | |
| 53 | Jun-21 | 6,046 | 4,719 | 68,482 | 3,731 | 13,491 | 15,217 | 32,439 | | | |
| 54 | Jul-21 | 5,983 | 4,692 | 68,250 | 3,806 | 13,351 | 15,157 | 32,314 | | | |
| 55 | Aug-21 | 5,938 | 4,696 | 68,213 | 3,715 | 13,320 | 15,040 | 32,075 | | | |
| 56 57 | Sep-21 Oct-21 | 5,870 5,780 | 4,678 4,600 | 68,713 68,852 | 3,632 3,642 | 13,264 13,161 | 14,912 14,814 | 31,808 31,617 | - | | - |
| 58 | Nov-21 | 5,752 | 4,570 | 68,903 | 3,506 | 13,181 | 14,697 | 31,384 | | | |
| 59 | Dec-21 | 5,646 | 4,493 | 68,581 | 3,541 | 13,043 | 14,607 | 31,191 | | | - |
| 67 | 200 21 | 1 ofere | | ANNUAL AVER | | | | | | | |
| | SFY11 | 13,696 | 8,794 | 112,302 | 5,581 | 17,264 | 13,006 | 35,850 | | | |
| | SFY12 | 10,870 | 8,774 | 115,987 | 4,951 | 17,416 | 12,823 | 35,190 | - | | |
| | SFY13 | 8,494 | 8,136 | 117,899 | 4,086 | 17,677 | 12,942 | 34,705 | | | |
| | SFY14 | 7,449 | 7,835 | 113,331 | 3,821 | 17,765 | 13,342 | 34,927 | | | |
| | SFY15 | 6,582 | 7,603 | 107,685 | 3,780 | 18,700 | 13,939 | 36,419 | | - | |
| | SFY16 | 5,481 | 7,166 | 100,500 | 3,693 | 19,268 | 15,443 | 38,404 | | | - |
| | SFY17 | 4,996 | 6,752 | 93,907 | 3,648 | 18,823 | 16,166 | 38,637 | | | |
| | SFY18 | 6,580 | 6,366 5,977 | 88,384 | 4,299 4,695 | 17,384 15,818 | 16,222 17,296 | 37,905 31,507 | | | + |
| | SFY19 SFY20 | 7,644 7,843 | 5,847 | 78,908 73,781 | 4,095 | 14,518 | 16,956 | 36,205 | | - | |
| | SFY21 | 6,836 | 5,193 | 69,487 | 4,136 | 13,700 | 15,563 | 33,399 | | | - |
| | SFY22 | 5,828 | 4,622 | 68,585 | 3,640 | 13,220 | 14,871 | 15,866 | | | - |
| 80 | | ., | ., | , | | , | | | | | |
| | Source of D | ata | | | | | | | | _ | |
| 82 | Column | | | | | | | | | | |
| 83 | В | Reporting & Analys | | | | | | | | | |
| 84 | С | Reporting & Analys | | | | | | | | | |
| 85 | D | Reporting & Analys | | | | | | | | | |
| 86 | E-H | DCSS Caseload (I | Month End Ac | tual from NECS | ES) | | | | | | - |
| 87 88 | bl-t- | * Effective Oldide | 001 | and dama d | on dot- | SEANE STOL | liter There it | ild ourses t | | | |
| 88 | Note | * Effective 3/1/12, cases no longer eli | | | | y PAINE Eligibi | illy. Those ch | nia support | | - | |
| 09 90 | | uases no longer ell | gibio, are now | Conner assis | Cance Cases. | | | | | | - |
| 91 | | | | | | | | | | 1 | |

8-Mental Health

| 1 | Α | B | C Table 8 | D | E |
|------------|------------------|--------------|--|--|----------|
| 2 | Dena | rtment of H | ealth and Hu | man Service | es |
| 3 | Depa | | ating Statisti | | 9 |
| 3 | Cliente Se | | nmunity Mei | | antore |
| 5 | cherits de | a ved by COI | initiality we | nai nealtrí C | -cillers |
| 6 | | | Annual Total | c | |
| 7 | | Adults | Children | s Total | |
| 8 | EV2042 | | | | |
| _ | FY2012 | 36,407 | 13,122 | 49,529 | |
| 9 | FY2013 | 34,819 | 13,013 | | |
| 10 | FY2014 | 35,657 | 14,202 | | |
| 11 | FY2015 | 34,725 | 10,736 | | |
| 12 | FY2016 | 32,600 | 11,699 | 44,299 | |
| 13 | FY2017 | 30,597 | 11,432 | 42,029 | |
| 14 | FY2018 | 31,171 | 12,088 | 43,259 | |
| 15 | FY2019 | 32,153 | 12,351 | 44,504 | |
| 16 | FY2020 | 32,455 | 12,405 | 44,860 | |
| 67 | Jul-18 | 14,811 | 6,453 | | _ |
| 68 | Aug-18 | 15,363 | 6,497 | 21,860 | |
| 69 | Sep-18 | 14,999 | 6,503 | 21,502 | |
| 70 | Oct-18 | 15,673 | 6,719 | 22,392 | |
| 71 | Nov-18 | 14,661 | 6,611 | 21,272 | |
| 72 | Dec-18 | 14,595 | 6,733 | and a literature of the second s | |
| 73 | Jan-19 | 15,670 | 7,052 | 22,722 | |
| 74 | Feb-19 | 15,028 | 6,985 | 22,013 | |
| 75 | Mar-19 | 15,589 | 7,109 | 22,698 | |
| 76 | Apr-19 | 15,830 | 7,303 | 23,133 | |
| 77 | May-19 | 15,718 | 7,274 | 22,992 | |
| 78 | Jun-19 | 15,361 | 7,136 | 22,497 | |
| 79 | Jul-19 | 15,707 | 6,834 | 22,541 | |
| 80 | Aug-19 | 15,594 | 6,774 | 22,368 | |
| 81 | Sep-19 | 15,717 | 6,964 | 22,681 | |
| 82 | Oct-19 | 16,130 | 7,287 | 23,417 | |
| 83 | Nov-19 | 15,465 | 7,251 | 22,716 | |
| 84 | Dec-19 | 15,559 | 7,124 | 22,683 | |
| 85 | Jan-20 | 16,712 | 7,389 | 24,101 | |
| 86 | Feb-20 | 15,890 | 7,361 | 23,251 | |
| 87 | Mar-20 | 16,120 | 7,318 | | 11 |
| 88 | Apr-20 | 16,219 | 7,122 | | 1 |
| 89 | May-20 | 15,740 | | | |
| 90 | Jun-20 | 16,183 | | | |
| 91 | Jul-20 | 16,698 | 6,929 | 23,627 | - |
| 92 | Aug-20 | 16,748 | | 23,600 | |
| 93 | Sep-20 | 16,853 | 6,835 | 23,688 | |
| 94 | Oct-20 | 16,970 | 7,038 | 24,008 | |
| 95 | Nov-20 | 16,197 | 6,727 | 22,924 | |
| 96 | Dec-20 | 14,813 | 6,346 | 21,159 | |
| 97 | Jan-21 | 17,506 | | 24,889 | |
| 98 | Feb-21 | 17,300 | | 24,889 | |
| 99 | Mar-21 | | | | |
| _ | | 18,164 | | 25,944 | |
| 100 101 | Apr-21 May-21 | 17,881 | 7,742 | 25,623 | |
| | | 17,847 | 1 | 25,548 | |
| 102 | Jun-21 | 17,913 | A Real Property lies and the local division of the local divisiono | 25,670 | |
| 03 | Jul-21 | 17,096 | | | |
| 04 | Aug-21 | 17,342 | 7,212 | 24,554 | - |
| 05 | Sep-21 | 17,176 | | 24,398 | |
| 06 | Oct-21 | 16,925 | | 24,127 | |
| 107 | Nov-21 | 16,593 | | | |
| 108 | Dec-21 | 16,516 | 7,174 | 23,690 | |
| 117 | | | | | |
| 118 | Notes: | | | | |
| | | | cated count. | | |

| _ | A | B | C | D | E | F | G | H | | J | K | L | M |
|------------|------------------|----------------------|------------|--------------------|-----------------|------------------------|----------------|-----------|----------------|---------------------------|-------------------------|--------------------------|------------|
| 1 | | | | | | Table | | | | | | | |
| 2 | | | | Depa | | Health an | | n Service | s | | | | |
| 3 | | | | | | erating St Adult Lo | | Caro | | | | | |
| 5 | | 1 | 1 | | Liueny o | Aduit Lo | ng renn | Gale | | | - | | |
| 6 | | Total N Cíle | | CFI Home Health | CFI Midlevel | Other Nursing | | ig Home | Pct in NF | APS Clients Assmnts | APS Cases Ongoing | SSBG AIHC Waitlist | Total SSBC |
| 0 | | Cile | 1115 | Healui | MICIEVEI | Nursing | 3 mo. | 205 | - NI | Assimita | ongoing | Wardist | Inco |
| 7 | | Actual | Budget | | | Note 1 | Avg | Budget | | | | | Note 3 |
| 128 | Jul-19 | 7,654 | 7,036 | 2,905 | 548 | 35 | 4,201 | 4,100 | 54.9% | 318 | 414 | 0 | 1,336 |
| 129 | Aug-19 | 7,580 | 7,036 | 2,930 | 553 | 23 | 4,097 | 4,100 | 54.1% | 298 | 401 | 0 | 1,189 |
| 130 131 | Sep-19 Oct-19 | 7,552 | 7,036 | 3,084 | 554 577 | 25 23 | 3,914 4.087 | 4,100 | 51.8% 52.2% | 249 334 | 399 406 | 0 | 1,470 |
| 132 | Nov-19 | 7,522 | 7,036 | 3,107 | 555 | 35 | 3,793 | 4,100 | 50.4% | 288 | 408 | 0 | 1,358 |
| 133 | Dec-19 | 7,474 | 7,036 | 3,162 | 546 | 32 | 3,766 | 4,100 | 50.4% | 310 | 399 | 0 | 1,300 |
| 134 | Jan-20 | 7,624 | 7,036 | 3,190 | 561 | 27 | 3,873 | 4,100 | 50.8% | 320 | 417 | 0 | 1,297 |
| 135 | Feb-20 | 7,660 | 7,036 | 3,150 | 519 | 29 | 3,991 | 4,100 | 52.1% | 270 | 416 | 0 | 1,059 |
| 136 | Mar-20 | 7,215 | 7,036 | 3,184 | 485 | 24 | 3,546 | 4,100 | 49.1% | 252 | 444 | 0 | 1,576 |
| 137 | Apr-20 | 7,713 | 7,036 | 3,231 | 495 | 21 | 3,987 | 4,100 | 51.7% | 241 | 456 | 0 | 1,303 |
| 138 | May-20 | 7,512 | 7,036 | 3,229 | 478 | 23 | 3,805 | 4,100 | 50.7% | 219 | 458 | 0 | 762 |
| 139 | Jun-20 | 7,664 | 7,036 | 3,290 | 497 | 31 | 3,877 | 4,100 | 50.6% | 313 | 444 | 0 | 801 |
| 140 | Jul-20 | 7,479 | 7,036 | 3,264 | 506 | 22 | 3,709 | 4,100 | 49.6% | 350 | 421 | 0 | 1,067 |
| 141 | Aug-20 | 7,490 | 7,036 | 3,248 | 498 | 21 | 3,744 | 4,100 | 50.0% | 306 | 432 | 0 | 898 |
| 142 | Sep-20 | 7,656 | 7,036 | 3,203 | 515 | 21 | 3,938 | 4,100 | 51.4% | 316 | 439 | 0 | 1,398 |
| 143 | Oct-20 | 7,566 | 7,036 | 3,258 | 507 | 22 | 3,801 | 4,100 | 50.2% | 350 | 416 | 0 | 1,170 |
| 144 145 | Nov-20 Dec-20 | 7,536 | 7,036 | 3,307 3,312 | 464 489 | 21 21 | 3,765 3,783 | 4,100 | 50.0% 49.9% | 284 315 | 420 | 0 | 1,203 |
| 145 | Jan-21 | 7,364 | 7,036 | 3,301 | 409 | 18 | 3,362 | 4,100 | 49.9% | 287 | 420 | 0 | 1,101 |
| 147 | Feb-21 | 7,357 | 7,036 | 3,342 | 471 | 10 | 3,545 | 4,100 | 48.2% | 298 | 438 | 0 | 1,145 |
| 148 | Mar-21 | 7,268 | 7,036 | 3,388 | 515 | 25 | 3,365 | 4,100 | 46.3% | 402 | 429 | 0 | 1,173 |
| 49 | Apr-21 | 7,200 | 7,036 | 3,292 | 512 | 20 | 3,396 | 4,100 | 47.2% | 287 | 425 | 0 | 1,201 |
| 150 | May-21 | 7,262 | 7,036 | 3,353 | 497 | 23 | 3,412 | 4,100 | 47.0% | 280 | 428 | 0 | 1,167 |
| 151 | Jun-21 | 7,500 | 7,036 | 3,304 | 525 | 30 | 3,671 | 4,100 | 48.9% | 258 | 404 | 0 | 944 |
| 152 | Jul-21 | 7,248 | 7,036 | 3,286 | 513 | 24 | 3,449 | 4,100 | 47.6% | 265 | 405 | 0 | 1,221 |
| 153 | Aug-21 | 7,248 | 7,036 | 3,286 | 513 | 24 | 3,449 | 4,100 | 47.6% | 307 | 409 | 0 | 954 |
| 154 | Sep-21 | 7,666 | 7,036 | 3,311 | 521 | 28 | 3,834 | 4,100 | 50.0% | 305 | 392 | 0 | 1,432 |
| 155 | Oct-21 | 7,244 | 7,036 | 3,343 | 496 | 21 | 3,405 | 4,100 | 47.0% | 333 | 375 | 0 | 1,021 |
| 156 | Nov-21 | 7,303 | 7,036 | 3,318 | 526 497 | 23 | 3,459 | 4,100 | 47.4% | 307 265 | 352 | 0 | 1,300 |
| 157 164 | Dec-21 | 7,269 | 7,036 | 3,348 | 497 | 23 | 3,424 | 4,100 | 47.1% | 205 | 336 | 0 | 1,137 |
| 165 | | | ł. | | | ANNUA | L AVERA | GES | | | | | - |
| | SFY11 | 7,188 | 7,740 | 2,513 | 399 | 33 | 4,277 | 4,063 | 59.5% | 212 | 1.071 | 3 | 620 |
| | SFY12 | 7,237 | 7,515 | 2,426 | 440 | 33 | 4,370 | 4,400 | 60.4% | 226 | 1,084 | 6 | 681 |
| | SFY13 | 7,152 | 7,578 | 2,445 | 431 | 29 | 4,276 | 4,422 | 59.8% | 211 | 1,172 | 2 | 657 |
| 169 | SFY14 | 7,228 | 7,356 | 2,416 | 462 | 31 | 4,350 | 4,380 | 60.2% | 277 | 1,249 | 1 | 594 |
| | SFY15 | 7,145 | 7,421 | 2,422 | 463 | 35 | 4,261 | 4,380 | 59.6% | 265 | 751 | 0 | 1,541 |
| | SFY16 | 7,111 | 7,232 | 2,444 | 446 | 36 | 4,222 | 4,325 | 59.4% | 306 | 737 | 0 | 1,626 |
| | SFY17 | 7,126 | 7,286 | 2,574 | 441 | 33 | 4,112 | 4,350 | 57.7% | 292 | 626 | 0 | 1,560 |
| | SFY18 | 7,500 | 7,036 | 2,912 | 487 | 31 | 4,100 | 4,100 | 54.7% | 253 | 443 | 0 | 1,398 |
| | SFY19 SFY20 | 7,577 | 7,036 | 3,041 | 516 531 | 27 | 4,019 3,911 | 4,100 | 53.0% 51.6% | 273 284 | 395 | 0 | 1,301 |
| | SFY20 SFY21 | 7,583 | 7,036 | 3,141 3,298 | 497 | 27 | 3,624 | 4,100 | 48.8% | 311 | 422 | 0 | 1,236 |
| | SFY22 | 7,419 | 7,036 | 3,315 | 511 | 24 | 3,503 | 4,100 | 40.0% | 297 | 378 | 0 | 1,130 |
| 178 | | ., | ., | 0,010 | | | 0,000 | ., | | 201 | | - | ., |
| 179 | Note 1: The | se clients | are also | captured | under ON | BP Provi | der Pavi | nents | | | | | |
| 180 | Note 2: CFI | | | | | | | | r Service | s | | | |
| 181 | Note 3: In p | reparation | for 2016 | , Convert | ed IHCS | to monthl | y paid b | asis | 1 | | | | |
| 182 | Note 4: Fou | | | | | | | | | ut 100 clie | nts. | | |
| 183 | | Due to th | | | | | | | | | | | |
| 184 | | these cli | ents are | however | reported | in the HH | column. | | | | | | |
| 185 | Course C.F. | | | | | | | | | | | | |
| | Source of Da | ata | | | - | | | | | | | | - |
| 187 188 | Columns | MDCC | nthly alia | nt counte | | | N 19 | | | - | | - | |
| 188 189 | D-F G | MDSS mo 3 month A | | | f naid had | dave in # | ne month | dave in n | rior mont | h | | | |
| 190 | 9 | | | | | month. ME | | aays in p | nor mont | | | - | |
| 191 | J | Options N | | | | | | | - | | | 1 | |
| 192 | ĸ | | | tivity Rep | | | | 1 | | | | | |
| 193 | L | SSBG Ad | | | | rt from Ad | ult Protec | tive Serv | ices Adm | inistrator | | | |
| | | | | | | | | | | | | | |

| 4 | A | B | С | D | E | F | G | Н |
|---|---|---|---|--|---|---|--|--|
| | | | Developmen | tal Services | Long Te | erm Care | | |
| 5 | | | | | | | | |
| | | Programs | FYTD | Early | Special | Partners | Devl. Serv. | |
| | | served | Unduplicated | Supports & | Medical | in Health | Priority #1 DD | Devi. Serv. ABD |
| 6 | | FYTD** | Count | Services | Services | Program | Waitlist | Waitlist |
| 7 | | | | | (8-09 to 8-12 Actual) | (8-09 to 8-12 Actual) | Actual* | Actual* |
| 117 | NOTE: 9-1-18Co | lumn B "BDS | Programs ser | ved FYTD" r | | | change in repo | rts |
| 118 | Jul-18 | 11,078 | 7,383 | 2,404 | 1,291 | 870 | | |
| 119 | Aug-18 | 12,909 | 8,713 | 2,782 | 1,414 | 894 | | |
| 120 | Sep-18 | 11,897 | 9,480 | 3,053 | 1,515 | 902 | | |
| 121 | Oct-18 | 12,409 | 9,919 | 3,324 | 1,569 | 921 | | |
| 122 | Nov-18 | 12,835 | 10,265 | 3,541 | 1,629 | 941 | | |
| 123 | Dec-18 | 13,174 | 10,558 | 3,725 | 1,668 | 948 | See | See |
| 124 | Jan-19 | 13,696 | 11,009 | 4,009 | 1,714 | 973 | Tab 11.1 | Tab 11.2 |
| 125 | Feb-19 | 14,187 | 11,356 | 4,249 | 1,846 | 985 | | |
| 126 | Mar-19 | 14,718 | 11,769 | 4,550 | 1,938 | 1,011 | | |
| 127 | Apr-19 | 14,945 | 11,889 | 4,607 | 2,028 | 1,028 | 100 | |
| 129 | Jun-19 | 15,670 | 12,464 | 5,038 | 2,020 | 1,020 | 10 | |
| 130 | Jul-19 | 9,864 | 7,433 | | | 840 | | |
| 130 | Aug-19 | 11,464 | 8,924 | 2,302 | 1,591 | | | |
| _ | | and the second se | | 2,732 | 1,679 | 861 | | |
| 132 133 | Sep-19 Oct-19 | 12,162 | 9,551 9,928 | 3,062 | 1,737 | 874 892 | | |
| 133 | Nov-19 | 12,646 | | 3,277 3,547 | 1,826 | 892 | | |
| 134 | Dec-19 | 13,127 | 10,318 10,664 | 3,547 | 1,915 | 908 | See | See |
| | | | 2 | | 2,001 | | | 1000 |
| 136 | Jan-20 | 13,861 | 10,882 | 3,814 | 2,062 | 917 | Tab 11.1 | Tab 11.2 |
| 137 | Feb-20 | 14,579 | 11,523 | 4,040 | 2,122 | 934 | | 2.6 |
| 138 | Mar-20 | 14,857 | 11,752 | 4,259 | 2,168 | 937 | 12에 소 전통과 | |
| 139 | Apr-20 | 15,024 | 11,899 | 4,362 | 2,180 | 945 | | |
| 140 | May-20 | 15,287 | 12,126 | 4,493 | 2,212 | 949 | | |
| 141 | Jun-20 | 15,538 | 12,294 | 4,595 | 2,286 | 958 | | |
| 142 | Jul-20 | 9,175 | 6,966 | 1,837 | 1,396 | 813 | | |
| 143 | Aug-20 | 10,413 | 8,153 | 2,141 | 1,444 | 816 | | |
| 144 | Sep-20 | 11,428 | 9,104 | 2,431 | 1,497 | 827 | | |
| 145 | Oct-20 | 11,932 | 9,520 | 2,703 | 1,577 | 835 | | |
| 146 | Nov-20 | 12,362 | 9,875 | 2,906 | 1,648 | 839 | See | See |
| 147 | Dec-20 | 12,654 | 10,104 | 3,038 | 1,704 | 846 | Tab 11.1 | Tab 11.2 |
| 148 | Jan-21 | 13,124 | 10,508 | 3,290 | 1,766 | 850 | | |
| 149 | Feb-21 | 13,334 | 10,648 | 3,363 | 1,827 | 859 | | |
| 150 | Mar-21 | 13,903 | 11,124 | 3,785 | 1,916 | 863 | | |
| 151 | Apr-21 | 14,268 | 11,407 | 3,991 | 1,983 | 878 | | |
| | May-21 | | | | | 886 | | |
| | | 14,731 | 11,795 | 4,294 | 2,050 | | | |
| 152 153 | Jun-21 | 14,731 15,082 | 11,795 12,089 | 4,294 4,532 | 2,050 2,112 | 881 | | |
| | | | | 4,532 | | | Devl. Serv. | |
| | | 15,082 | 12,089 | | 2,112 | 881 | Devl. Serv. Priority #1 DD | Devl. Serv. ABD |
| 153 | Jun-21 | 15,082 Programs Served FYTD ** | 12,089 FYTD Unduplicated Count | 4,532 Early Supports & Services | 2,112 Special Medical Services | 881 Partners in Health Program | Priority #1 DD Waitlist | Waitlist |
| 153 | Jun-21 | 15,082 Programs Served FYTD ** | 12,089 FYTD Unduplicated Count | 4,532 Early Supports & Services | 2,112 Special Medical Services | 881 Partners in Health Program | Priority #1 DD Waitlist | Waitlist |
| 153 154 155 | Jun-21 Beginning 7/1/21, B Jul-21 | 15,082 Programs Served FYTD ** BDS Programs 9,247 | 12,089 FYTD Unduplicated Count | 4,532 Early Supports & Services | 2,112 Special Medical Services | 881 Partners in Health Program | Priority #1 DD Waitlist | Waitlist |
| 153 154 155 156 | Jun-21 Beginning 7/1/21, B | 15,082 Programs Served FYTD ** BDS Programs 9,247 10,817 | 12,089 FYTD Unduplicated Count S- FYTD Undu | 4,532 Early Supports & Services | 2,112 Special Medical Services nt will be | 881 Partners in Health Program BDS only | Priority #1 DD Waitlist | Waitlist |
| 153 154 155 156 | Jun-21 Beginning 7/1/21, B Jul-21 | 15,082 Programs Served FYTD ** BDS Programs 9,247 | 12,089 FYTD Unduplicated Count S- FYTD Undu 5,218 | 4,532 Early Supports & Services plicated Cou 1,919 | 2,112 Special Medical Services nt will be 1,377 | 881 Partners in Health Program BDS only 733 | Priority #1 DD Waitlist | Waitlist |
| 153 154 155 156 157 158 | Jun-21 Beginning 7/1/21, B Jul-21 Aug-21 | 15,082 Programs Served FYTD ** BDS Programs 9,247 10,817 | 12,089 FYTD Unduplicated Count S- FYTD Undu 5,218 6,142 | 4,532 Early Supports & Services plicated Cou 1,919 2,525 | 2,112 Special Medical Services nt will be 1,377 1,404 | 881 Partners in Health Program BDS only 733 746 | Priority #1 DD Waitlist | Waitlist |
| 153 154 155 156 157 158 159 160 | Jun-21 Beginning 7/1/21, B Jul-21 Aug-21 Sep-21 Oct-21 Nov-21 | 15,082 Programs Served FYTD ** BDS Programs 9,247 10,817 11,610 | 12,089 FYTD Unduplicated Count 5- FYTD Undu 5,218 6,142 6,637 6,902 7,001 | 4,532 Early Supports & Services plicated Cou 1,919 2,525 2,790 3,114 3,334 | 2,112 Special Medical Services nt will be 1,377 1,404 1,435 1,478 1,503 | 881 Partners in Health Program BDS only 733 746 748 | Priority #1 DD Waitlist | Waitlist |
| 153 154 155 156 157 158 159 160 | Jun-21 Beginning 7/1/21, B Jul-21 Aug-21 Sep-21 Oct-21 | 15,082 Programs Served FYTD ** BDS Programs 9,247 10,817 11,610 12,249 | 12,089 FYTD Unduplicated Count 5- FYTD Undup 5,218 6,142 6,637 6,902 | 4,532 Early Supports & Services Dicated Cou 1,919 2,525 2,790 3,114 | 2,112 Special Medical Services nt will be 1,377 1,404 1,435 1,478 | 881 Partners in Health Program BDS only 733 746 748 755 | Priority #1 DD Waitlist and not include | Waitlist e ESS |
| 153 154 155 156 157 158 159 160 161 168 | Jun-21 Beginning 7/1/21, B Jul-21 Aug-21 Sep-21 Oct-21 Nov-21 | 15,082 Programs Served FYTD ** BDS Programs 9,247 10,817 11,610 12,249 12,605 | 12,089 FYTD Unduplicated Count 5- FYTD Undu 5,218 6,142 6,637 6,902 7,001 | 4,532 Early Supports & Services plicated Cou 1,919 2,525 2,790 3,114 3,334 | 2,112 Special Medical Services nt will be 1,377 1,404 1,435 1,478 1,503 | 881 Partners in Health Program BDS only 733 746 748 755 767 | Priority #1 DD Waitlist and not include See | Waitlist 2 ESS See |
| 153 154 155 156 157 158 159 160 161 161 | Jun-21 Beginning 7/1/21, B Jul-21 Aug-21 Sep-21 Oct-21 Nov-21 | 15,082 Programs Served FYTD ** BDS Programs 9,247 10,817 11,610 12,249 12,605 | 12,089 FYTD Unduplicated Count 5- FYTD Undu 5,218 6,142 6,637 6,902 7,001 7,083 | 4,532 Early Supports & Services plicated Cou 1,919 2,525 2,790 3,114 3,334 | 2,112 Special Medical Services nt will be 1,377 1,404 1,435 1,478 1,503 1,535 | 881 Partners in Health Program BDS only 733 746 748 755 767 | Priority #1 DD Waitlist and not include See | Waitlist 2 ESS See |
| 153 154 155 156 157 158 159 160 161 168 169 | Jun-21 Beginning 7/1/21, B Jul-21 Aug-21 Sep-21 Oct-21 Nov-21 | 15,082 Programs Served FYTD ** BDS Programs 9,247 10,817 11,610 12,249 12,605 | 12,089 FYTD Unduplicated Count 5- FYTD Undu 5,218 6,142 6,637 6,902 7,001 7,083 | 4,532 Early Supports & Services plicated Cou 1,919 2,525 2,790 3,114 3,334 3,534 | 2,112 Special Medical Services nt will be 1,377 1,404 1,435 1,478 1,503 1,535 | 881 Partners in Health Program BDS only 733 746 748 755 767 | Priority #1 DD Waitlist and not include See | Waitlist 2 ESS See |
| 153 154 155 156 157 158 159 160 161 168 169 170 | Jun-21 Beginning 7/1/21, B Jul-21 Aug-21 Sep-21 Oct-21 Nov-21 Dec-21 SFY11 | 15,082 Programs Served FYTD ** BDS Programs 9,247 10,817 11,610 12,249 12,605 12,924 12,924 12,718 | 12,089 FYTD Unduplicated Count 5-FYTD Undu 5,218 6,142 6,637 6,902 7,001 7,083 ANN 9,873 | 4,532 Early Supports & Services Dilicated Cou 1,919 2,525 2,790 3,114 3,334 3,534 UAL AVER 2,125 | 2,112 Special Medical Services nt will be 1,377 1,404 1,435 1,478 1,503 1,535 | 881 Partners in Health Program BDS only 733 746 748 755 767 772 1,144 | Priority #1 DD Waitlist and not include See Tab 11.1 | Waitlist e ESS See Tab 11.2 |
| 153 154 155 155 155 157 158 159 160 161 161 168 169 170 171 | Jun-21 Beginning 7/1/21, B Jul-21 Aug-21 Sep-21 Oct-21 Dec-21 SFY11 SFY12 | 15,082 Programs Served FYTD ** BDS Programs 9,247 10,817 11,610 12,249 12,605 12,924 | 12,089 FYTD Unduplicated Count 5-FYTD Undu 5,218 6,142 6,637 6,902 7,001 7,083 ANN | 4,532 Early Supports & Services Dilicated Cou 1,919 2,525 2,790 3,114 3,334 3,534 | 2,112 Special Medical Services nt will be 1,377 1,404 1,435 1,478 1,503 1,535 | 881 Partners in Health Program BDS only 733 746 748 755 767 772 | Priority #1 DD Waitlist and not include See Tab 11.1 | Waitlist e ESS See Tab 11,2 |
| 153 154 155 156 157 158 159 160 161 168 169 170 171 172 | Jun-21 Beginning 7/1/21, B Jul-21 Aug-21 Sep-21 Oct-21 Nov-21 Dec-21 SFY11 | 15,082 Programs Served FYTD ** BDS Programs 9,247 10,817 11,610 12,249 12,605 12,924 12,718 12,373 | 12,089 FYTD Unduplicated Count 5-FYTD Undu 5,218 6,142 6,637 6,902 7,001 7,083 ANN 9,873 9,568 | 4,532 Early Supports & Services Dilicated Cou 1,919 2,525 2,790 3,114 3,334 3,534 UUAL AVER/ 2,125 3,160 | 2,112 Special Medical Services nt will be 1,377 1,404 1,435 1,478 1,503 1,535 4GES *** 1,701 1,744 | 881 Partners in Health Program BDS only 733 746 748 755 767 772 1,144 1,061 | Priority #1 DD Waitlist and not include See Tab 11.1 | Waitlist e ESS See Tab 11.2 0 4 |
| 153 154 155 156 157 158 159 160 161 168 169 170 171 172 173 | Jun-21 Beginning 7/1/21, B Jul-21 Aug-21 Sep-21 Oct-21 Dec-21 SFY11 SFY12 SFY12 SFY13 | 15,082 Programs Served FYTD ** BDS Programs 9,247 10,817 11,610 12,249 12,605 12,924 12,718 12,373 12,750 12,750 | 12,089 FYTD Unduplicated Count 5-218 6,142 6,637 6,902 7,001 7,083 4NN 9,873 9,568 9,612 9,562 | 4,532 Early Supports & Services olicated Cou 1,919 2,525 2,790 3,114 3,334 3,534 UAL AVER/ 2,125 3,160 3,135 3,261 | 2,112 Special Medical Services nt will be 1,377 1,404 1,435 1,478 1,503 1,503 1,503 1,503 1,503 1,701 1,744 2,059 | 881 Partners in Health Program BDS only 733 746 748 755 767 772 1,144 1,061 1,079 1,072 | Priority #1 DD Waitlist and not include See Tab 11.1 22 64 201 106 | Waitlist e ESS See Tab 11.2 0 4 1 |
| 153 154 155 156 157 158 159 160 161 168 169 170 171 172 173 174 | Jun-21 Beginning 7/1/21, B Jul-21 Aug-21 Sep-21 Oct-21 Nov-21 Dec-21 SFY11 SFY12 SFY12 SFY13 SFY14 | 15,082 Programs Served FYTD ** BDS Programs 9,247 10,817 11,610 12,249 12,605 12,924 12,718 12,373 12,750 | 12,089 FYTD Unduplicated Count 5-FYTD Undup 5,218 6,142 6,637 6,902 7,001 7,083 7,001 7,083 9,873 9,568 9,612 | 4,532 Early Supports & Services olicated Cou 1,919 2,525 2,790 3,114 3,334 3,534 UAL AVER/ 2,125 3,160 3,135 3,261 3,294 | 2,112 Special Medical Services nt will be 1,377 1,404 1,435 1,478 1,503 1,503 1,503 1,503 1,701 1,744 2,059 2,116 | 881 Partners in Health Program BDS only 733 746 748 755 767 772 1,144 1,061 1,079 1,072 1,038 | Priority #1 DD Waitlist and not include See Tab 11.1 22 64 201 | Waitlist e ESS See Tab 11.2 0 4 1 12 |
| 153 154 155 156 157 158 159 160 161 161 168 169 170 171 172 173 174 175 | Jun-21 Beginning 7/1/21, B Jul-21 Aug-21 Sep-21 Oct-21 Nov-21 Dec-21 SFY11 SFY12 SFY12 SFY13 SFY14 SFY15 | 15,082 Programs Served FYTD ** BDS Programs 9,247 10,817 11,610 12,249 12,605 12,924 12,718 12,373 12,750 12,750 12,750 13,522 | 12,089 FYTD Undupilcated Count 5-FYTD Undup 5,218 6,142 6,637 6,902 7,001 7,083 9,873 9,873 9,873 9,568 9,612 9,562 9,867 10,016 | 4,532 Early Supports & Services olicated Cou 1,919 2,525 2,790 3,114 3,334 3,534 UAL AVER/ 2,125 3,160 3,135 3,261 3,294 3,625 | 2,112 Special Medical Services nt will be 1,377 1,404 1,435 1,478 1,503 1,503 1,535 AGES *** 1,701 1,744 2,059 2,116 2,618 2,547 | 881 Partners in Health Program BDS only 733 746 748 755 767 772 1,144 1,061 1,079 1,072 | Priority #1 DD Waitlist and not include See Tab 11.1 22 64 201 106 116 | Waitlist e ESS See Tab 11.2 0 4 1 12 4 |
| 153 154 155 156 157 158 159 160 161 168 169 170 171 172 173 174 175 176 | Jun-21 Beginning 7/1/21, B Jul-21 Aug-21 Sep-21 Oct-21 Nov-21 Dec-21 SFY11 SFY12 SFY12 SFY13 SFY14 SFY15 SFY16 SFY17 | 15,082 Programs Served FYTD ** 3DS Programs 9,247 10,817 11,610 12,249 12,605 12,924 12,605 12,924 12,718 12,373 12,750 12,750 12,750 13,522 13,569 13,424 | 12,089 FYTD Undupilcated Count 5-FYTD Undup 5,218 6,142 6,637 6,902 7,001 7,083 9,873 9,873 9,568 9,612 9,562 9,867 10,016 10,139 | 4,532 Early Supports & Services olicated Cou 1,919 2,525 2,790 3,114 3,334 3,534 UAL AVER/ 2,125 3,160 3,135 3,261 3,294 3,625 3,497 | 2,112 Special Medical Services nt will be 1,377 1,404 1,435 1,478 1,503 1,503 1,535 AGES *** 1,701 1,744 2,059 2,116 2,618 2,547 2,351 | 881 Partners in Health Program BDS only 733 746 748 755 767 772 1,144 1,061 1,079 1,072 1,038 1,006 935 | Priority #1 DD Waitlist and not include See Tab 11.1 22 64 201 106 116 161 196 | Waitlist e ESS See Tab 11.2 0 4 1 12 4 4 4 16 |
| 153 154 155 156 157 158 159 160 161 169 170 171 172 173 174 175 176 177 | Jun-21 Beginning 7/1/21, E Jul-21 Aug-21 Sep-21 Oct-21 Nov-21 Dec-21 SFY11 SFY12 SFY13 SFY13 SFY14 SFY15 SFY16 SFY17 SFY18 | 15,082 Programs Served FYTD ** BDS Programs 9,247 10,817 11,610 12,249 12,605 12,924 12,718 12,750 12,750 12,750 13,522 13,569 13,424 15,901 | 12,089 FYTD Undupilcated Count 5-FYTD Undup 5,218 6,142 6,637 6,902 7,001 7,083 9,873 9,873 9,873 9,873 9,568 9,612 9,562 9,867 10,016 10,139 10,393 | 4,532 Early Supports & Services Dilicated Cou 1,919 2,525 2,790 3,114 3,334 3,534 UAL AVER/ 2,125 3,160 3,135 3,261 3,294 3,625 3,497 3,732 | 2,112 Special Medical Services nt will be 1,377 1,404 1,435 1,478 1,503 1,535 AGES *** 1,701 1,744 2,019 2,116 2,618 2,547 2,351 1,776 | 881 Partners in Health Program BDS only 733 746 748 755 767 772 1,144 1,061 1,079 1,072 1,038 1,006 935 926 | Priority #1 DD Waitlist and not include See Tab 11.1 22 64 201 106 116 161 196 See | Waitlist e ESS See Tab 11.2 0 4 1 1 2 4 4 4 4 16 See |
| 153 154 155 156 157 158 159 160 161 161 163 169 170 171 172 173 174 175 176 177 178 | Jun-21 Beginning 7/1/21, B Jul-21 Aug-21 Sep-21 Oct-21 Nov-21 Dec-21 SFY11 SFY12 SFY13 SFY14 SFY13 SFY14 SFY15 SFY16 SFY16 SFY17 SFY18 SFY19 | 15,082 Programs Served FYTD ** BDS Programs 9,247 10,817 11,610 12,249 12,605 12,924 12,718 12,750 12,750 12,750 13,522 13,569 13,424 15,901 13,576 | 12,089 FYTD Unduplicated Count 5-FYTD Undu 5,218 6,142 6,637 6,902 7,001 7,083 0,873 9,568 9,612 9,867 10,016 10,139 10,393 10,590 | 4,532 Early Supports & Services Dilicated Cou 1,919 2,525 2,790 3,114 3,334 3,534 UAL AVER/ 2,125 3,160 3,135 3,261 3,294 3,294 3,294 3,294 3,732 3,851 | 2,112 Special Medical Services nt will be 1,377 1,404 1,435 1,478 1,503 1,535 AGES *** 1,701 1,744 2,059 2,116 2,618 2,547 2,351 1,776 1,737 | 881 Partners in Health Program BDS only 733 746 748 755 767 772 1,144 1,061 1,079 1,072 1,038 1,006 935 926 964 | Priority #1 DD Waitlist and not include See Tab 11.1 22 64 201 106 116 116 161 196 See Tab 11.1 | Waitlist e ESS See Tab 11.2 0 4 1 1 2 4 4 4 4 16 See Tab 11.2 |
| 153 154 155 156 157 158 159 160 161 161 161 168 169 170 171 172 173 174 175 176 177 178 179 | Jun-21 Beginning 7/1/21, B Jul-21 Aug-21 Sep-21 Oct-21 Nov-21 Dec-21 SFY11 SFY12 SFY13 SFY14 SFY13 SFY14 SFY15 SFY16 SFY16 SFY17 SFY18 SFY19 SFY20 | 15,082 Programs Served FYTD ** BDS Programs 9,247 10,817 11,610 12,249 12,605 12,924 12,718 12,778 12,750 12,750 13,522 13,569 13,424 15,901 13,576 13,499 | 12,089 FYTD Unduplicated Count 5-FYTD Undu 5,218 6,142 6,637 6,902 7,001 7,083 ANN 9,873 9,568 9,612 9,562 9,867 10,016 10,139 10,393 10,590 10,608 | 4,532 Early Supports & Services olicated Cou 1,919 2,525 2,790 3,114 3,334 3,534 UAL AVER/ 2,125 3,160 3,135 3,261 3,294 3,625 3,497 3,732 3,851 3,688 | 2,112 Special Medical Services nt will be 1,377 1,404 1,435 1,478 1,503 1,535 AGES *** 1,701 1,744 2,059 2,116 2,618 2,547 2,351 1,776 1,737 1,982 | 881 Partners in Health Program BDS only 733 746 748 755 767 772 1,144 1,061 1,079 1,072 1,038 1,006 935 926 964 909 | Priority #1 DD Waitlist and not include See Tab 11.1 22 64 201 106 116 161 196 See Tab 11.1 See | Waitlist e ESS See Tab 11.2 0 4 1 12 4 4 4 4 16 See Tab 11.2 See |
| 153 154 155 156 157 158 159 160 161 168 169 170 171 172 173 174 175 176 177 178 179 180 | Jun-21 Beginning 7/1/21, B Jul-21 Aug-21 Sep-21 Oct-21 Dec-21 Dec-21 SFY11 SFY12 SFY13 SFY14 SFY14 SFY15 SFY16 SFY16 SFY16 SFY17 SFY18 SFY19 SFY20 SFY21 | 15,082 Programs Served FYTD ** BDS Programs 9,247 10,817 11,610 12,249 12,605 12,924 12,718 12,373 12,750 12,750 13,522 13,569 13,424 15,901 13,576 13,499 12,701 | 12,089 FYTD Unduplicated Count 5-FYTD Undu 5,218 6,142 6,637 6,902 7,001 7,083 0,873 9,568 9,612 9,562 9,867 10,016 10,139 10,393 10,590 10,608 10,108 | 4,532 Early Supports & Services Dilicated Cou 1,919 2,525 2,790 3,114 3,334 3,534 UAL AVER 2,125 3,160 3,135 3,261 3,294 3,625 3,497 3,732 3,851 3,688 3,193 | 2,112 Special Medical Services nt will be 1,377 1,404 1,435 1,478 1,503 1,535 AGES *** 1,701 1,744 2,059 2,116 2,617 2,351 1,776 1,777 1,982 1,743 | 881 Partners in Health Program BDS only 733 746 748 755 767 772 1,144 1,061 1,079 1,072 1,038 1,006 935 926 964 909 849 | Priority #1 DD Waitlist and not include See Tab 11.1 22 64 201 106 116 161 196 See Tab 11.1 See Tab 11.1 | Waitlist e ESS See Tab 11.2 0 4 1 1 2 4 4 16 See Tab 11.2 See Tab 11.2 |
| 153 154 155 156 157 158 159 160 161 168 169 170 171 172 173 174 175 176 177 178 179 180 181 | Jun-21 Beginning 7/1/21, B Jul-21 Aug-21 Sep-21 Oct-21 Nov-21 Dec-21 SFY11 SFY12 SFY13 SFY14 SFY13 SFY14 SFY15 SFY16 SFY16 SFY17 SFY18 SFY19 SFY20 | 15,082 Programs Served FYTD ** BDS Programs 9,247 10,817 11,610 12,249 12,605 12,924 12,718 12,778 12,750 12,750 13,522 13,569 13,424 15,901 13,576 13,499 | 12,089 FYTD Unduplicated Count 5-FYTD Undu 5,218 6,142 6,637 6,902 7,001 7,083 ANN 9,873 9,568 9,612 9,562 9,867 10,016 10,139 10,393 10,590 10,608 | 4,532 Early Supports & Services olicated Cou 1,919 2,525 2,790 3,114 3,334 3,534 UAL AVER/ 2,125 3,160 3,135 3,261 3,294 3,625 3,497 3,732 3,851 3,688 | 2,112 Special Medical Services nt will be 1,377 1,404 1,435 1,478 1,503 1,535 AGES *** 1,701 1,744 2,059 2,116 2,618 2,547 2,351 1,776 1,737 1,982 | 881 Partners in Health Program BDS only 733 746 748 755 767 772 1,144 1,061 1,079 1,072 1,038 1,006 935 926 964 909 849 754 | Priority #1 DD Waitlist and not include See Tab 11.1 22 64 201 106 116 161 196 See Tab 11.1 See Tab 11.1 Tab 11.1 | Waitlist e ESS See Tab 11.2 0 4 1 12 4 16 See Tab 11.2 See Tab 11.2 See Tab 11.2 |
| 153 154 155 156 157 158 159 160 161 161 163 169 170 171 172 173 174 175 176 177 178 179 180 181 182 | Jun-21 Beginning 7/1/21, B Jul-21 Aug-21 Sep-21 Oct-21 Dec-21 Dec-21 SFY11 SFY12 SFY13 SFY14 SFY15 SFY16 SFY16 SFY16 SFY17 SFY18 SFY19 SFY20 SFY21 SFY21 | 15,082 Programs Served FYTD ** BDS Programs 9,247 10,817 11,610 12,249 12,605 12,924 12,718 12,373 12,750 12,750 13,522 13,569 13,424 15,901 13,576 13,499 12,701 5,788 | 12,089 FYTD Unduplicated Count 5-FYTD Undu 5,218 6,142 6,637 6,902 7,001 7,083 9,873 9,568 9,612 9,867 10,016 10,0139 10,393 10,590 10,608 10,108 6,497 | 4,532 Early Supports & Services Dilicated Cou 1,919 2,525 2,790 3,114 3,334 3,534 UAL AVER/ 2,125 3,160 3,135 3,261 3,294 3,625 3,497 3,732 3,851 3,688 3,193 2,869 | 2,112 Special Medical Services nt will be 1,377 1,404 1,435 1,403 1,535 AGES *** 1,701 1,744 2,059 2,116 2,618 2,547 2,351 1,776 1,737 1,982 1,743 1,455 | 881 Partners in Health Program BDS only 733 746 748 755 767 772 1,144 1,061 1,079 1,072 1,038 1,006 935 926 964 909 849 754 | Priority #1 DD Waitlist and not include See Tab 11.1 22 64 201 106 116 161 196 See Tab 11.1 See Tab 11.1 See Tab 11.1 16 - formulas corr | Waitlist e ESS See Tab 11.2 0 4 1 1 2 4 4 16 See Tab 11.2 See Tab 11.2 See Tab 11.2 Tab 11.2 ected) |
| 153 154 155 156 157 158 159 160 161 163 169 170 171 172 173 174 175 176 177 178 179 180 181 182 183 | Jun-21 Beginning 7/1/21, B Jul-21 Aug-21 Sep-21 Oct-21 Dec-21 Dec-21 SFY11 SFY12 SFY13 SFY14 SFY14 SFY15 SFY16 SFY16 SFY16 SFY17 SFY18 SFY19 SFY20 SFY21 | 15,082 Programs Served FYTD ** BDS Programs 9,247 10,817 11,610 12,249 12,605 12,924 12,718 12,373 12,750 12,750 13,522 13,569 13,424 15,901 13,576 13,499 12,701 | 12,089 FYTD Unduplicated Count 5-FYTD Undu 5,218 6,142 6,637 6,902 7,001 7,083 0,873 9,568 9,612 9,562 9,867 10,016 10,139 10,393 10,590 10,608 10,108 | 4,532 Early Supports & Services Dilicated Cou 1,919 2,525 2,790 3,114 3,334 3,534 UAL AVER 2,125 3,160 3,135 3,261 3,294 3,625 3,497 3,732 3,851 3,688 3,193 | 2,112 Special Medical Services nt will be 1,377 1,404 1,435 1,478 1,503 1,535 AGES *** 1,701 1,744 2,059 2,116 2,617 2,351 1,776 1,777 1,982 1,743 | 881 Partners in Health Program BDS only 733 746 748 755 767 772 1,144 1,061 1,079 1,072 1,038 1,006 935 926 964 909 849 754 | Priority #1 DD Waitlist and not include See Tab 11.1 22 64 201 106 116 161 196 See Tab 11.1 See Tab 11.1 Tab 11.1 | Waitlist e ESS See Tab 11.2 0 4 1 1 2 4 4 16 See Tab 11.2 See Tab 11.2 See Tab 11.2 Tab 11.2 ected) |
| 153 154 155 156 157 158 159 160 161 170 171 172 173 174 175 177 178 179 180 181 182 183 184 | Jun-21 Beginning 7/1/21, B Jul-21 Aug-21 Sep-21 Oct-21 Nov-21 Dec-21 SFY11 SFY12 SFY13 SFY14 SFY15 SFY16 SFY16 SFY16 SFY17 SFY18 SFY19 SFY20 SFY21 SFY22 Data Sources: | 15,082 Programs Served FYTD ** BDS Programs 9,247 10,817 11,610 12,249 12,605 12,924 12,718 12,373 12,750 13,522 13,569 13,424 15,901 13,576 13,499 12,701 5,788 NHLeads | 12,089 FYTD Unduplicated Count 5-FYTD Undup 5,218 6,142 6,637 6,902 7,001 7,083 9,873 9,568 9,612 9,562 9,867 10,016 10,139 10,393 10,590 10,608 10,108 6,497 NHLeads | 4,532 Early Supports & Services olicated Cou 1,919 2,525 2,790 3,114 3,334 3,534 3,434 3,534 3,135 3,261 3,294 3,625 3,497 3,732 3,851 3,688 3,193 2,869 NHLeads | 2,112 Special Medical Services nt will be 1,377 1,404 1,435 1,478 1,503 1,503 1,535 4GES *** 1,701 1,744 2,059 2,116 2,618 2,547 2,351 1,776 1,776 1,737 1,982 1,743 1,455 SMSdb | 881 Partners in Health Program BDS only 733 746 748 755 767 772 1,144 1,061 1,079 1,072 1,038 1,006 935 926 964 909 849 754 ***(1/4 PIHdb | Priority #1 DD Waitlist and not include See Tab 11.1 22 64 201 106 116 161 196 See Tab 11.1 See Tab 11.1 Tab 11.1 Tab 11.1 | Waitlist e ESS See Tab 11.2 0 4 1 12 4 4 4 16 See Tab 11.2 See Tab 11.2 See Tab 11.2 Tab 11.2 See Tab 11.2 See |
| 153 154 155 156 157 158 159 160 161 170 171 172 173 174 175 176 177 178 179 180 181 182 183 184 183 | Jun-21 Beginning 7/1/21, B Jul-21 Aug-21 Sep-21 Oct-21 Nov-21 Dec-21 SFY11 SFY12 SFY13 SFY14 SFY15 SFY16 SFY16 SFY16 SFY17 SFY18 SFY19 SFY20 SFY21 SFY22 Data Sources: | 15,082 Programs Served FYTD ** BDS Programs 9,247 10,817 11,610 12,249 12,605 12,924 12,605 12,924 12,750 12,750 13,522 13,569 13,424 15,901 13,576 13,499 12,701 5,788 NHLeads Represent th | 12,089 FYTD Unduplicated Count 5-FYTD Undup 5,218 6,142 6,637 6,902 7,001 7,083 0,873 9,568 9,612 9,562 9,867 10,016 10,139 10,393 10,590 10,608 10,108 6,497 NHLeads re number of in | 4,532 Early Supports & Services olicated Cou 1,919 2,525 2,790 3,114 3,334 3,534 UAL AVER/ 2,125 3,160 3,135 3,261 3,294 3,625 3,497 3,732 3,851 3,688 3,193 2,869 NHLeads NHLeads | 2,112 Special Medical Services nt will be 1,377 1,404 1,435 1,478 1,503 1,503 1,503 1,503 1,701 1,744 2,059 2,116 2,618 2,547 2,351 1,776 1,737 1,982 1,743 1,455 SMSdb aiting at le | 881 Partners in Health Program BDS only 733 746 748 755 767 772 1,144 1,061 1,079 1,072 1,038 1,006 935 926 964 909 849 754 ***(1// PIHdb east 90-da | Priority #1 DD Waitlist and not include See Tab 11.1 22 64 201 106 116 161 196 See Tab 11.1 See Tab 11.1 Tab 11.1 ITab 11.1 ITab 11.1 V/16 - formulas corr Registry sys for DD or Aff | Waitlist e ESS See Tab 11.2 0 4 1 1 12 4 4 16 See Tab 11.2 See Tab 11.2 Tab 11.2 Tab 11.2 Tab 11.2 Sected) Registr |
| 153 154 155 156 157 158 159 160 161 172 173 174 175 176 177 178 179 180 181 182 183 184 | Jun-21 Beginning 7/1/21, E Jul-21 Aug-21 Sep-21 Oct-21 Nov-21 Dec-21 Dec-21 SFY11 SFY12 SFY13 SFY14 SFY13 SFY14 SFY15 SFY16 SFY16 SFY16 SFY17 SFY18 SFY19 SFY20 SFY21 SFY22 Data Sources: *G & *H | 15,082 Programs Served FYTD ** BDS Programs 9,247 10,817 11,610 12,249 12,605 12,924 12,750 12,750 13,522 13,569 13,424 15,901 13,576 13,499 12,701 5,788 Represent th Waiver fundi | 12,089 FYTD Unduplicated Count 5-FYTD Undup 5,218 6,142 6,637 6,902 7,001 7,083 0,873 9,568 9,612 9,562 9,867 10,016 10,139 10,393 10,590 10,608 10,108 6,497 NHLeads re number of in | 4,532 Early Supports & Services Dilicated Cou 1,919 2,525 2,790 3,114 3,534 UAL AVER/ 2,125 3,160 3,135 3,261 3,294 3,294 3,294 3,625 3,497 3,732 3,851 3,688 3,193 2,869 NHLeads NHLeads wa 17 data only | 2,112 Special Medical Services nt will be 1,377 1,404 1,435 1,478 1,503 1,535 AGES *** 1,701 1,744 2,059 2,116 2,618 2,547 2,351 1,776 1,737 1,982 1,743 1,455 SMSdb aiting at let thru May | 881 Partners in Health Program BDS only 733 746 748 755 767 772 1,144 1,061 1,079 1,072 1,038 1,006 935 926 964 909 849 754 ***(1// PIHdb east 90-da | Priority #1 DD Waitlist and not include See Tab 11.1 22 64 201 106 116 161 196 See Tab 11.1 See Tab 11.1 Tab 11.1 Tab 11.1 | Waitlist e ESS See Tab 11.2 0 4 1 1 12 4 4 16 See Tab 11.2 See Tab 11.2 See Tab 11.2 Tab 11.2 ected) Registr |

11.1-DD-Wait List

| | A | B | C | D | E | F G | Н | 1 | Jł | < L | M | N | 0 |
|--|---|--|---|---|---|--|---|--|-----------------|---|--|---|---|
| 1 | | | | | | Table 11. | | | | | | | |
| 2 | | | | Dep | partment of | Health and | Human | Servic | es | | | | |
| 3 | | | | | Op | erating Stat | tistics | | | | | | |
| 4 | | | | | Developm | ental Disat | ility Wa | itlist | | | | | |
| 5 | | | 1 | | | | | | | | | | |
| | | Stude | nts trar | sition | ing into | | | | 1 | | | | |
| | | the a | dult se | rvice s | ystem | | | | | Thos | e requiri | ng addit | ional |
| 6 | | 0 | (A | 's) | | N | ew eligi | bles (B | 's) | | service | - | |
| - | | · | 1 | | | | 1 | | r | | 1 | 1 1 | |
| | | Begin | OFF | NEW | | Begin | OFF | NEW | Ending | Begin | OFF | NEW | Ending |
| 7 | | WL | (-) | (+) | WL | WL | (-) | (+) | WL | WL | (-) | (+) | WL |
| 37 | SFY 19 | | | | | | | | 1 | 1 | 1 | 1 | |
| 38 | Jul-18 | 0 | 0 | 0 | 0 | 26 | (26) | 0 | 0 | 120 | (93) | 14 | 41 |
| 39 | Aug-18 | 0 | 0 | 0 | 0 | 0 | 0 | 1 | 1 | 41 | (1) | 20 | 60 |
| 40 | Sep-18 | 0 | 0 | 1 | 1 | 1 | 0 | 6 | 7 | 60 | (7) | 15 | 68 |
| 41 | Oct-18 | 1 | (1) | 0 | 0 | 7 | (7) | 10 | 10 | 68 | (68) | 22 | 22 |
| 42 | Nov-18 | 0 | 0 | 0 | õ | 10 | (1) | 5 | 14 | 22 | (1) | 7 | 28 |
| 43 | Dec-18 | 0 | 0 | 0 | ŏ | 14 | (14) | 0 | 0 | 28 | (28) | 0 | 0 |
| 43 | Jan-19 | 0 | 0 | 0 | ŏ | 0 | 0 | 0 | 0 | 0 | 0 | 10 | 10 |
| 45 | Feb-19 | 0 | 0 | 0 | ŏ | 0 | 0 | 0 | 0 | 10 | (10) | 0 | 0 |
| 45 | Mar-19 | 0 | 0 | 0 | 0 | 0 | 0 | 0 | 0 | 0 | 0 | 0 | 0 |
| 40 | | 0 | 0 | 0 | 0 | 0 | 0 | 0 | 0 | 0 | 0 | 0 | |
| 47 | Apr-19 | 0 | 0 | 0 | 0 | 0 | 0 | 0 | 0 | 0 | - | 20 | 0 |
| | May-19 | | | 1021 | | | - | - | | | (20) | | 0 |
| 49 | Jun-19 | 0 | 0 | 0 | 0 | 0 | 0 | 0 | 0 | 0 | 0 | 0 | 0 |
| | TOTALS FOR SFY 19 | 0 | (1) | 1 | 0 | 26 | (48) | 22 | 0 | 120 | (228) | 108 | 0 |
| 51 | | | | | | | | 0 | | | | | |
| | SFY 20 | | | | | | | | | | | | |
| 53 | Jul-19 | 0 | 0 | 19 | 19 | 0 | 0 | 21 | 21 | 0 | 0 | 72 | 72 |
| 54 | Aug-19 | 19 | (14) | 2 | 7 | 21 | (6) | 0 | 15 | 72 | (9) | 26 | 89 |
| 55 | Sep-19 | 7 | (1) | 5 | 11 | 15 | (1) | 2 | 16 | 89 | (8) | 21 | 102 |
| 56 | Oct-19 | 11 | (11) | 0 | 0 | 16 | (16) | 0 | 0 | 102 | (7) | 22 | 117 |
| 57 | Nov-19 | 0 | 0 | 0 | 0 | 0 | 0 | 0 | 0 | 117 | (7) | 14 | 124 |
| 58 | Dec-19 | 0 | 0 | 0 | 0 | 0 | 0 | 0 | 0 | 124 | (3) | 35 | 156 |
| 59 | Jan-20 | 0 | 0 | 1 | 1 | 0 | 0 | 2 | 2 | 156 | (156) | 23 | 23 |
| 60 | Feb-20 | 1 | (1) | 0 | 0 | 2 | (2) | 0 | 0 | 23 | (23) | 14 | 14 |
| 61 | Mar-20 | 0 | 0 | 0 | 0 | 0 | 0 | 0 | 0 | 14 | (14) | 0 | 0 |
| 62 | Apr-20 | 0 | 0 | 0 | 0 | Ō | 0 | 0 | 0 | 0 | 0 | 15 | 15 |
| 63 | May-20 | 0 | 0 | 0 | 0 | 0 | 0 | 0 | õ | 15 | (15) | 0 | 0 |
| 64 | Jun-20 | 0 | 0 | 0 | ŏ | 0 | 0 | 0 | 0 | 0 | 0 | 0 | 0 |
| | TOTALS FOR SFY 20 | 0 | (27) | 27 | 0 | | (25) | 25 | 0 | 0 | (242) | 242 | 0 |
| | TOTALS FOR SFT 20 | v | (21) | 61 | | | (23) | 25 | | 0 | (242) | 242 | 0 |
| 66 | SEV 24 | | | | | | | | | | | | |
| | SFY 21 | | - | ~ | 0.1 | | 0 | - | 0 | | - | 00 | |
| 68 | Jul-20 | 0 | 0 | 0 | 0 | 0 | 0 | 0 | 0 | 0 | 0 | 32 | 32 |
| 69 | Aug-20 | 0 | 0 | 1 | 1 | 0 | 0 | 0 | 0 | 32 | (1) | 27 | 58 |
| 70 | Sep-20 | 1 | (1) | 0 | 0 | 0 | 0 | 0 | 0 | 58 | (2) | 29 | 85 |
| 71 | Oct-20 | 0 | 0 | 0 | 0 | 0 | 0 | 1 | 1 | 85 | (12) | 23 | 96 |
| 72 | Nov-20 | 0 | 0 | 0 | 0 | 1 | (1) | 0 | 0 | 96 | (96) | 5 | 5 |
| 73 | Dec-20 | 0 | 0 | 0 | 0 | 0 | 0 | 0 | 0 | 5 | (5) | 0 | 0 |
| | | | | | 0 | 0 | 0 | 1 | 1 | 0 | 0 | 13 | 13 |
| 74 | Jan-21 | 0 | 0 | 0 | | | | | | | | | 4 10 |
| 74 75 | Jan-21 Feb-21 | | 0 | 0 | 0 | 1 | (1) | 0 | 0 | 13 | (13) | 15 | 15 |
| 74 75 76 | Jan-21 Feb-21 Mar-21 | 0 | | | | | | 0 0 | 0 | 13 15 | (13) (15) | 15 0 | 15 |
| 74 75 76 77 | Jan-21 Feb-21 | 0 | 0 | 0 | 0 | 1 | (1) | | | | | - | |
| 74 75 76 77 78 | Jan-21 Feb-21 Mar-21 Apr-21 | 0 0 0 | 0 0 | 0 | 0 | 1 0 | (1) 0 | 0 | 0 | 15 | (15) | 0 | 0 |
| 74 75 76 77 | Jan-21 Feb-21 Mar-21 | 0 0 0 0 | 0 0 0 0 | 0 0 0 | 0 0 0 | 1 0 0 | (1) 0 0 | 0 0 | 0 | 15 0 | (15) | 0 5 | 0 5 |
| 74 75 76 77 78 79 | Jan-21 Feb-21 Mar-21 Apr-21 May-21 Jun-21 | 0 0 0 0 0 | 0 0 0 0 | 0 0 0 | 0 0 0 0 | 1 0 0 | (1) 0 0 0 0 | 0 0 0 | 0 0 0 | 15 0 5 | (15) 0 (5) (12) | 0 5 12 | 0 5 12 |
| 74 75 76 77 78 79 80 | Jan-21 Feb-21 Mar-21 Apr-21 May-21 | 0 0 0 0 0 0 | 0 0 0 0 | 0 0 0 0 | 00000 | 1 0 0 0 0 | (1) 0 0 0 | 0 0 0 0 | 0 0 0 | 15 0 5 12 | (15) 0 (5) | 0 5 12 0 | 0 5 12 0 |
| 74 75 76 77 78 79 80 81 | Jan-21 Feb-21 Mar-21 Apr-21 May-21 Jun-21 Jun-21 TOTALS FOR SFY 21 | 0 0 0 0 0 0 | 0 0 0 0 | 0 0 0 0 | 00000 | 1 0 0 0 0 | (1) 0 0 0 0 | 0 0 0 0 | 0 0 0 | 15 0 5 12 | (15) 0 (5) (12) | 0 5 12 0 | 0 5 12 0 |
| 74 75 76 77 78 79 80 81 81 82 | Jan-21 Feb-21 Mar-21 Apr-21 May-21 Jun-21 TOTALS FOR SFY 21 SFY 22 | 0 0 0 0 0 0 0 | 0 0 0 0 (1) | 0 0 0 0 0 1 | 0 0 0 0 0 | 1 0 0 0 0 | (1) 0 0 0 (2) | 0 0 0 2 | 0 0 0 0 0 | 15 0 5 12 0 | (15) 0 (5) (12) (161) | 0 5 12 0 161 | 0 5 12 0 0 |
| 74 75 76 77 78 79 80 81 82 83 | Jan-21 Feb-21 Mar-21 Apr-21 Jun-21 TOTALS FOR SFY 21 SFY 22 Jul-21 | 0 0 0 0 0 0 0 | 0 0 0 0 (1) | 0 0 0 0 1 | 0 0 0 0 0 | | (1) 0 0 0 (2) 0 | 0 0 0 2 0 | 0 0 0 0 0 0 0 0 | 15 0 5 12 0 | (15) 0 (5) (12) (161) 0 | 0 5 12 0 161 | 0 5 12 0 0 |
| 74 75 76 77 78 79 80 81 81 82 83 83 84 | Jan-21 Feb-21 Mar-21 Apr-21 Jun-21 TOTALS FOR SFY 21 SFY 22 Jul-21 Aug-21 | 0 0 0 0 0 0 0 0 | 0 0 0 0 (1) 0 0 0 | 0 0 0 0 1 | 0 0 0 0 0 | | (1) 0 0 0 (2) 0 0 0 | 0 0 0 2 0 0 | | 15 0 5 12 0 | (15) 0 (5) (12) (161) 0 0 | 0 5 12 0 161 0 0 | 0 5 12 0 0 0 |
| 74 75 76 77 80 80 81 82 83 83 83 84 85 | Jan-21 Feb-21 Mar-21 Apr-21 Jun-21 Jun-21 SFY 22 Jul-21 Aug-21 Sep-21 | 0 0 0 0 0 0 0 0 0 0 0 0 0 0 | 0 0 0 0 0 (1) 0 0 0 0 | 0 0 0 0 1 | 0 0 0 0 0 0 | 1 0 0 0 0 0 | (1) 0 0 (2) 0 0 0 0 0 | 0 0 0 2 0 0 0 0 | | 15 0 5 12 0 | (15) 0 (5) (12) (161) 0 0 0 0 | 0 5 12 0 161 0 0 0 | 0 5 12 0 0 0 |
| 74 75 76 77 78 79 80 81 82 83 83 83 84 85 86 | Jan-21 Feb-21 Mar-21 Apr-21 Jun-21 TOTALS FOR SFY 21 SFY 22 Jul-21 Aug-21 Sep-21 Oct-21 | 0 0 0 0 0 0 0 0 0 0 0 0 0 0 0 | 0 0 0 0 (1) 0 0 0 0 0 0 0 | 0 0 0 0 1 1 0 0 0 0 0 0 0 | 0 0 0 0 0 0 | 1 0 0 0 0 0 | (1) 0 0 0 (2) 0 0 0 0 0 0 0 | 0 0 0 2 0 0 0 0 0 0 | | 15 0 5 12 0 0 | (15) 0 (5) (12) (161) 0 0 0 0 0 0 | 0 5 12 0 161 0 0 0 0 0 | 0 5 12 0 0 0 0 0 0 0 0 0 |
| 74 75 76 77 78 79 80 81 82 83 83 83 83 83 84 85 86 87 | Jan-21 Feb-21 Mar-21 Apr-21 Jun-21 TOTALS FOR SFY 21 SFY 22 Jul-21 Aug-21 Sep-21 Oct-21 Nov-21 | 0 0 0 0 0 0 0 0 0 0 0 0 0 0 0 0 | 0 0 0 0 (1) 0 0 0 0 0 0 0 0 | 0 0 0 0 1 1 0 0 0 0 0 0 0 0 0 | 0 0 0 0 0 0 0 0 0 0 0 0 0 | 1 0 0 0 0 0 0 0 0 0 0 0 0 0 | (1) 0 0 (2) 0 0 0 0 0 0 0 0 0 | 0 0 0 2 0 0 0 0 0 0 0 0 | | 15 0 5 12 0 0 0 0 0 0 0 0 0 | (15) 0 (5) (12) (161) 0 0 0 0 0 0 0 0 0 | 0 5 12 0 161 0 0 0 0 0 0 0 | 0 5 12 0 0 0 0 0 0 0 0 0 0 0 |
| 74 75 76 77 78 79 80 81 83 83 83 83 83 84 85 86 87 88 | Jan-21 Feb-21 Mar-21 Apr-21 Jun-21 TOTALS FOR SFY 21 SFY 22 Jul-21 Aug-21 Sep-21 Oct-21 | 0 0 0 0 0 0 0 0 0 0 0 0 0 0 0 | 0 0 0 0 (1) 0 0 0 0 0 0 0 | 0 0 0 0 1 1 0 0 0 0 0 0 0 | 0 0 0 0 0 0 | 1 0 0 0 0 0 | (1) 0 0 0 (2) 0 0 0 0 0 0 0 | 0 0 0 2 0 0 0 0 0 0 | | 15 0 5 12 0 0 | (15) 0 (5) (12) (161) 0 0 0 0 0 0 | 0 5 12 0 161 0 0 0 0 0 | 0 5 12 0 0 0 0 0 0 0 0 0 |

| | | Departr | | alth and Hu | lices | | | |
|----------------------------|----------|-------------|-----|------------------------------|-------------|------------|-----------|---------|
| | Acquired | d Brain Dis | | ting Statisti D) & In-Hom | ts (IHS) Wa | aitlist | | |
| | | ABD Wa | | | | IHS Wa | 41:-4.74) | |
| | Begin | ABD Wa | NEW | Ending | Begin | OFF | NEW | Ending |
| | WL | (-) | (+) | WL | WL | (-) | (+) | WL |
| Jul-17 | 12 | (1) | 1 | 12 | 76 | (23) | 4 | 57 |
| Aug-17 | 12 | (5) | 2 | 9 | 57 | (10) | 15 | 62 |
| Sep-17 | 9 | (1) | 3 | 11 | 62 | (13) | 1 | 50 |
| Oct-17 | 11 | (1) | 3 | 13 | 50 | 0 | 3 | 53 |
| Nov-17 | 13 | 0 | 1 | 14 | 53 | (5) | 0 | 48 |
| Dec-17 | 14 | (1) | 1 | 14 | 48 | (12) | 7 | 43 |
| Jan-18 | 14 | (14) | 0 | 0 | 43 | (43) | 0 | 0 |
| Feb-18 | 0 | 0 | 1 | 1 | 0 | 0 | 3 | 3 |
| Mar-18 | 1 | (1) | 1 | 1 | 3 | (2) | 6 | 7 |
| Apr-18 | 1 | 0 | 2 | 1 3 | 9 | 0 (1) | 11 | 9 19 |
| May-18 Jun-18 | 3 | (3) | 0 | 0 | 19 | (1) | 2 | 19 |
| TOTALS FOR SFY18 | 12 | (27) | 15 | 0 | 76 | (112) | 54 | 18 |
| | 12 | (=/) | 10 | | - 10 | (112) | 01 | 1.9 |
| Jul-18 | 0 | 0 | 0 | 0 | 18 | (18) | 16 | 16 |
| Aug-18 Sep-18 | 0 | 0 (2) | 2 | 2 | 16 | (11) | 5 | 10 |
| Oct-18 | 0 | (2) | 0 | 0 | 10 8 | (6) (2) | 4 | 8 10 |
| Nov-18 | 0 | 0 | 0 | 0 | 10 | (2) | 4 | 10 |
| Dec-18 | 0 | 0 | 0 | 0 | 16 | (1) | 0 | 0 |
| Jan-19 | 0 | 0 | 0 | ŏ | 0 | 0 | 6 | 6 |
| Feb-19 | 0 | 0 | 0 | ŏ | 6 | (6) | 1 | 1 |
| Mar-19 | 0 | 0 | 0 | 0 | 1 | (1) | 0 | 0 |
| Apr-19 | 0 | 0 | 0 | 0 | 0 | 0 | 0 | 0 |
| May-19 | 0 | (1) | 1 | 0 | 0 | (3) | 3 | 0 |
| Jun-19 | 0 | 0 | 0 | 0 | 0 | 0 | 0 | 0 |
| TOTALS FOR SFY19 | 0 | (3) | 3 | 0 | 18 | (64) | 46 | 0 |
| Jul-19 | 0 | 0 | 5 | 5 | 0 | 0 | 16 | 16 |
| Aug-19 | 5 | (3) | 4 | 6 | 16 | (4) | 2 | 14 |
| Sep-19 | 6 | (1) | 3 | 8 | 14 | (5) | 0 | 9 |
| Oct-19 | 8 | (8) | 0 | 0 | 9 | (9) | 0 | 0 |
| Nov-19 | 0 | 0 | 1 | 1 | 0 | 0 | 3 | 3 |
| Dec-19 | 1 | (1) | 2 | 2 | 3 | (2) | 0 | 1 |
| Jan-20 | 2 | (2) | 2 | 2 | 1 | (1) | 1 | 1 |
| Feb-20 | 2 | (2) | 0 | 0 | 1 | (1) | 0 | 0 |
| Mar-20 | 0 | 0 | 0 | 0 | 0 | 0 | 0 | 0 |
| Apr-20 | 0 | 0 | 1 | 1 | 0 | 0 | 0 | 0 |
| May-20 | 1 | (1) | 0 | 0 | 0 | 0 | 0 | 0 |
| Jun-20 TOTALS FOR SFY20 | 0 | (18) | 18 | 0 | 0 | (22) | 22 | 0 |
| TOTALS FOR SF120 | 0 | (10) | 10 | 0 | | (22) | 22 | U |
| Jul-20 | 0 | 0 | 0 | 0 | 0 | 0 | 0 | 0 |
| Aug-20 | 0 | 0 | 1 | 1 | 0 | 0 | 1 | 1 |
| Sep-20 | 1 | (1) | 0 | 0 | 1 | (1) | 0 | 0 |
| Oct-20 Nov-20 | 0 | 0 | 0 | 1 | 0 | 0 (1) | 1 | 1 |
| Dec-20 | 0 | (1) | 0 | 0 | 0 | (1) 0 | 0 | 0 |
| Jan-21 | 0 | 0 | 0 | 0 | 0 | 0 | 1 | 1 |
| Feb-21 | 0 | 0 | 0 | 0 | 1 | (1) | 0 | Ó |
| Mar-21 | 0 | 0 | 0 | ŏ | 0 | 0 | 0 | 0 |
| Apr-21 | 0 | 0 | 1 | 1 | 0 | 0 | 1 | 1 |
| May-21 | 1 | (1) | 0 | Ó | 1 | (1) | 1 | 1 |
| Jun-21 | 0 | 0 | 0 | 0 | 1 | (1) | 0 | 0 |
| TOTALS FOR SFY21 | 0 | (3) | 3 | 0 | 0 | (5) | 5 | 0 |
| Jul-21 | 0 | 0 | 0 | 0 | 0 | 0 | 0 | 0 |
| Aug-21 | 0 | 0 | 0 | 0 | 0 | 0 | 0 | 0 |
| Sep-21 | 0 | 0 | 0 | 0 | 0 | 0 | 0 | 0 |
| Oct-21 | 0 | 0 | 0 | 0 | 0 | 0 | 0 | Ő |
| Nov-21 | 0 | 0 | 0 | 0 | Ő | 0 | 0 | 0 |
| Dec-21 | 0 | 0 | 0 | 0 | 0 | 0 | 0 | 0 |
| | 0 | 0 | 0 | 0 | 0 | 0 | 0 | 0 |
| TOTALS FOR SFY22 | 0 | 0 | 0 | V | - | ~ | 0 | - |

12-Shelters & Institutions

| | A | В | C | D | E | F | G | Н | | L I |
|------------|------------------|---------------------|-------------------------|------------------------------|-----------------------------------|---------------|--|-------------------------------|--|------------|
| 1 | | | | | Table | | 0 | | | |
| 2 | | | | Departm | ent of Health a Operating S | | n Services | | | |
| 4 | | | | | Shelters & In | | 1 | | | |
| 5 | | 1 | | | Shellers of h | istitutions | 1 | | | |
| 6 | | | | NHH | - | | 1 | BHS | | Glencliff |
| | | | | | | | | Street | | |
| 7 | | APS & APC Census | APS & APC Admissions | Adult APS Waiting List | Adolescent APC Waiting List | THS Census | Emergency Shelter Clients Served | Outreach Clients Served | Clients Exited to Permanent Destinations | GH Census |
| 8 | | Actual | Actual | Actual | Actual | Actual | Actual | Actual | Actual | Actual |
| 117 | Jul-18 | 154 | 94 | 52 | 2 | n/a | | | | 116 |
| 118 | Aug-18 | 152 | 99 | 55 | 1 | n/a | | | | 116 |
| 119 | Sep-18 | 155 | 90 | 49 | 3 | n/a | | | | 111 |
| 120 | Oct-18 | 159 | 117 | 44 | 3 | n/a | | | | 111 |
| 121 | Nov-18 | 159 | 100 | 40 | 6 | n/a | | | | 111 |
| 122 | Dec-18 Jan-19 | 156 154 | 92 94 | 30 43 | 5 | n/a | | | | 111 |
| 123 124 | Feb-19 | 156 | 89 | 39 | 6 | n/a n/a | | | | 103 |
| 125 | Mar-19 | 156 | 109 | 33 | 5 | n/a | | | | 115 |
| 126 | Apr-19 | 159 | 103 | 32 | 6 | n/a | | | | 117 |
| 127 | May-19 | 157 | 102 | 26 | 8 | n/a | | | | 117 |
| 128 | Jun-19 | 155 | 156 | 23 | 3 | n/a | | | | 118 |
| 129 | Jul-19 | 154 | 118 | 27 | 2 | n/a | 1 | | | 117 |
| 130 | Aug-19 | 157 | 107 | 33 | 2 | n/a | | | | 115 |
| 131 | Sep-19 | 160 | 100 | 38 | 5 | n/a | | | | 112 |
| 132 | Oct-19 | 161 | 120 | 41 | 7 | n/a | | | | 113 |
| 133 | Nov-19 | 162 | 160 | 34 | 10 | n/a | | | | 110 |
| 134 | Dec-19 | 161 | 94 | 22 | 7 | n/a | | | | 109 |
| 135 | Jan-20 | 158 | 93 | 30 | 6 | n/a | | | | 110 |
| 136 137 | Feb-20 Mar-20 | 163 159 | 156 | 34 27 | 9 | n/a n/a | | | | 114 |
| 137 | Маг-20 Арг-20 | 161 | 161 | 12 | 9 | n/a n/a | | | | 112 |
| 139 | May-20 | 165 | 91 | 12 | 0 | n/a | | | | 115 |
| 140 | Jun-20 | 172 | 111 | 22 | Ő | n/a | | | | 115 |
| 141 | Jul-20 | 179 | 101 | 34 | 7 | n/a | 1 | | | 117 |
| 142 | Aug-20 | 174 | 64 | 49 | 13 | n/a | | | | 117 |
| 143 | Sep-20 | 174 | 80 | 45 | 10 | n/a | | | | 116 |
| 144 | Oct-20 | 174 | 80 | 39 | 24 | n/a | | | | 115 |
| 145 | Nov-20 | 165 | 56 | 44 | 17 | n/a | | | | 115 |
| 146 | Dec-20 | 157 | 63 | 42 | 7 | n/a | | | | 114 |
| 147 | Jan-21 | 163 | 41 | 56 | 20 | n/a | | | | 113 |
| 148 | Feb-21 | 167 | 67 | 50 | 34 | n/a | | | | 110 |
| 149 | Mar-21 | 171 | 92 | 56 | 25 | n/a | | | | 109 |
| 150 | Apr-21 | 171 | 87 | 46 | 14 | n/a | | | | 108 |
| 151 152 | May-21 Jun-21 | 172 182 | 110 | 31 6 | 21 | n/a n/a | | and the second second | | 104 98 |
| 153 | Jul-21 | 175 | 103 | 18 | 13 | n/a | 866 | 863 | 39 | 94 |
| 154 | Aug-21 | 173 | 115 | 14 | 11 | n/a | 888 | 610 | 69 | 90 |
| 155 | Sep-21 | 168 | 109 | 15 | 18 | n/a | 845 | 987 | 56 | 79 |
| 156 | Oct-21 | 173 | 96 | 15 | 22 | n/a | 840 | 661 | 83 | 78 |
| 157 | Nov-21 | | | | | n/a | 866 | 1,065 | 71 | 79 |
| 158 | Dec-21 | 166 | 67 | 15 | 12 | n/a | 880 | 672 | 98 | 77 |
| 165 | | * | | | | | | | | |
| 166 | | | | | YEAR-TO-DAT | | | | | |
| | SFY11 | 151 | 192 | | | 42 | n/a | n/a | n/a | 111 |
| | SFY12 | 148 | 197 | | | 39 | n/a | n/a | n/a | 116 |
| _ | SFY13 | 153 | 164 | | | | n/a | n/a | n/a | 118 |
| | SFY14 | 160 | 173 | 24 | F | e/- | n/a | n/a n/a | n/a | 117 |
| | SFY15 SFY16 | 148 151 | 167 | 21 24 | 5 | n/a n/a | n/a n/a | n/a n/a | n/a n/a | 116 114 |
| | SFY17 | 160 | 148 | 35 | 5 | n/a | n/a | n/a | n/a | 108 |
| | SFY18 | 160 | 115 | 51 | 5 | n/a | n/a | n/a | n/a | 111 |
| | SFY19 | 156 | 104 | 39 | 4 | n/a | n/a | n/a | n/a | 114 |
| | SFY20 | 161 | 123 | 28 | 5 | n/a | n/a | n/a | n/a | 113 |
| | SFY21 | 171 | 80 | 42 | 18 | n/a | n/a | n/a | n/a | 111 |
| 178 | SFY22-YTD | 171 | 98 | 15 | 15 | n/a | 864 | 810 | 69 | 83 |
| 179 | | | | | | | | | | |
| | Source of Da | ata | | | | | | | | |
| 181 | | | | | | | 1 | | | 1 |
| 182 | B | | | | | | ildren's svc priviti | | | |
| 183 | C | | | | per month; Ch | lidren (AP | C) services were | privitized in | April 2020. | |
| 184 | | | e wait list for a | | antine distance | llod== fA | transformed aut | NILILI | | 1 |
| 185 | | | | | | | transferred out of | | | |
| 186 187 | | | | Shelter Clien | sing (privatized | 12/2011) | | | | |
| 188 | | | | red by Street C | | | | | | |
| 189 | | | | | nt destinations | | 1 | 1 | 1 | 1 |
| 190 | | | | isus averaged | | | | | | |
| 191 | | | Service Service | | | | | | | |
| 192 | | | | | lects Pts on Le | | | | | |
| 193 | | 4/29/2020 N | | | | | | | | |

13-Medicaid Caseload

| A | AR | BD . | BP | BQ | BR | BS | BT | BU | BV | BW | BX | BY | 8Z | CA | CB | CC | CD | CE | CF | CG | CO |
|--|-----------|---------------|-----------|-----------|-----------|-----------|------------|------------|------------|-----------|-----------|-----------|-----------|-----------|-----------|-----------|---------------------|-----------|------------|------------|----------|
| 1 Table 13 | | - | | | | | | | | | | | | | | | | | | | |
| 2 Medicaid Medical Caseloads (Persor | ns) | | | | 0 | | | | | | | | | | | | | | | | |
| 3 | SFY 18 | SFY 19 | SFY 20 | | | | | | | SFY 21 | | | | | | | SFY 22 | | | | |
| 4 Enroliment as of | 6/30/2018 | 6/30/2010 | 6/30/2020 | 7/31/2020 | 8/30/2020 | 9/30/2020 | 10/31/2020 | 11/30/2020 | 12/31/2020 | 1/31/2021 | 2/28/2021 | 3/31/2021 | 4/30/2021 | 5/31/2021 | 6/30/2021 | 7/31/2021 | 8/30/2021 | 9/30/2021 | 10/31/2021 | 11/30/2021 | 12/31/20 |
| 5 | | | | | B | | | | 1 | | | | | 1 | | 2 | | | | | |
| 8 1. Low-Income Children (Age 0-18) | 86,849 | 84,346 | 88,441 | 89,269 | 89,914 | 90,765 | 91,385 | 92,255 | 93,362 | 93,718 | 94,037 | 94,442 | 94,864 | 95,023 | 95,346 | 95,546 | 95,767 | 96,227 | 96,741 | 97,359 | |
| 7 2. Children With Severe Disabilities (Age 0-18) | 1,400 | 1,328 | 1,276 | 1,265 | 1,259 | 1,262 | 1,254 | 1,251 | 1,237 | 1,231 | 1,221 | 1,214 | 1,204 | 1,200 | 1,207 | 1,194 | 1,199 | 1,204 | 1,195 | 1,194 | |
| 8 3. Foster Care & Adoption Subsidy (Age 0-25) | 2,433 | 2,616 | 2,897 | 2,903 | 2,923 | 2,941 | 2,961 | 2,963 | 2,953 | 2,979 | 3,001 | 3,018 | 3,040 | 3,064 | 3,081 | 3,103 | 3,131 | 3,148 | 3,186 | 3,228 | |
| 9 4. Low-Income Parents (Age 19-64) | 10,614 | 10,175 | 12,868 | 13,315 | 13,671 | 14,094 | 14,298 | 14,741 | 15,230 | 14,879 | 14,881 | 14,999 | 15,166 | 15,138 | 15,265 | 15,618 | 15,786 | 16,167 | 18,477 | 16,652 | |
| 0 5. Low-Income Pregnant Women Age 19+) 1 6. Adults With Disabilities (Age 19-64) | 1,974 | 1,930 | 2,072 | 2,168 | 2,218 | 2,231 | 2,268 | 2,364 | 2,451 | 2,458 | 2,436 | 2,459 | 2,274 | 2,243 | 2,292 | 2,278 | 2,289 | 2,313 | 2,344 | 2,378 | |
| 1 6. Adults With Disabilities (Age 19-64) | 17,862 | 16,992 | 17,512 | 17,601 | 17,645 | 17,719 | 17,763 | 17,806 | 17,829 | 17,879 | 17,843 | 17,885 | 17,903 | 17,907 | 17,940 | 17,935 | 18,052 | 18,085 | 18,081 | 18,069 | |
| 2 7. Elderly & Elderly With Disabilities (Age 65+) 3 8. BCCP (Age 19-64) *** | 9,059 | 9,269 | 9,452 | 9,544 | 9,488 | 9,668 | 9,670 | 9,758 | 9,766 | 9,823 | 9,763 | 9,792 | 9,876 | 9,945 | 9,986 | 10,039 | 10,159 | 10,202 | 10,228 | 10,278 | |
| 3 8. BCCP (Age 19-64 *** | 146 | 123 | N/A | N/A | N/A | N/A | N/A | N/A | N/A | N/A | N/A | N/A | N/A | N/A | N/A | N/A | N/A | N/A | N/A | N/A | |
| 14 Sub-Total Medicaid excluding Expansion | 130,337 | 126,779 | 134,518 | 136,065 | 137,118 | 138,680 | 139,599 | 141,138 | 142,828 | 142,987 | 143,182 | 143,809 | 144,327 | 144,520 | 145,117 | 145,713 | 146,383 | 147,326 | 148,250 | 149,158 | |
| 15 9. NH Health Protection Program / Granite Advantage (Ag | 52,507 | 49,155 | 58,918 | 60,134 | 61,460 | 63,105 | 64.525 | 66,706 | 69,443 | 71,073 | 72.392 | 73,829 | 75,208 | 76,268 | 77,090 | 77,748 | 78,815 | 79,612 | 81 829 | 83,316 | |
| 16 Total By Category - Full Medicaid | 182,844 | 175,934 | 193,436 | 196,199 | 198,578 | 201,785 | 204,124 | 207,844 | 212,271 | 214,040 | 215,574 | 217,638 | 219,535 | 220,788 | 222,207 | 223,459 | 225,198 | 226,938 | 230,079 | 232,474 | |
| 7 | | | 1 | | | - | | | | SFY 21 | | | | | | | 012/ 00 | | | | |
| 9 Limited Medicald Benefits: | | | | 7/31/2020 | 8/30/2020 | 9/30/2020 | 10/31/2020 | 11/30/2020 | 12/31/2020 | 1/31/2021 | 2/28/2021 | 3/31/2021 | 4/30/2021 | 5/31/2021 | 6/30/2021 | 7/31/2021 | SFY 22 8/30/2021 | 9/30/2021 | 10/31/2021 | 11/30/2021 | |
| 20 Limited Family Planning Benefit | | | | 640 | 617 | 631 | 683 | 703 | 669 | 654 | 669 | 722 | 744 | 713 | 697 | 695 | 630 | 633 | 619 | 591 | |
| 1 Limited Coronavirus Testing Benefit | 1 | | | 1,738 | 1 841 | 1.841 | 1.834 | 3,602 | 5,489 | 6.540 | 7,133 | 7.715 | 8.078 | 8.291 | 8.436 | 8 537 | 8 828 | 9,236 | 9,466 | 9,818 | |
| 2 Total Limited Medicaid Benefit | - | | | 2,378 | 2,458 | 2,472 | 2,517 | 4,305 | 6,158 | 7,200 | 7,802 | 8,437 | 8,822 | 9,004 | 9,133 | 9,232 | 9,458 | 9,869 | 10,085 | 10,409 | |
| 3 | | | 1 | | | | | | | | - | | | | | | | | | | |
| 24 *** Not reporting just BCCP. This category is now included in L | ma-Income | Parents and P | CCP Are 1 | 9.64 | 1 | | | | | | - | | | | | | | | | | |

| | A | В | C | D | E | F | G | Н | | J | К | L | M | N | 0 | P | Q | R | S |
|----------|------------------|--------------------|----------------|--------|--------------------|----------------|----------------|----------|-------------------|---------------|--|---------------|---------------|----------------|------------------|---------------|--------------------|--------------------|-------|
| 1 | | | | | | | | | Т | able 14 | | | | | | | | | |
| 2 | | | | | | | | | | alth and Hum | | | | | | | | | |
| 3 | | 1 | | 1 | | | - | Caseload | is Versus | Prior Year 8 | Prior Mor | nth | | | | 1 | | | - |
| 4 | | Lindum | Control De | | | icaid Perso | | Lang | anne Care | Contone | E. | ANF Perso | | | TD Perso | | 01 | | |
| 5 6 | | Actual | Vs PY | Vs Pmo | Actual | Vs PY | Vs Pmo | Actual | erm Care Vs PY | Vs Pmo | Actual | Vs PY | Vs Pmo | Actual | Vs PY | Vs Pmo | Actual | VAP Perso Vs PY | Vs Pm |
| 28 | Jul-18 | 197,192 | -1.1% | -0.3% | 182,207 | -1.1% | -0.3% | 7,591 | 2.7% | 0.0% | 7.425 | 49.0% | 0.8% | 6.163 | -6.1% | -0.9% | 84.338 | -6.8% | -1.2% |
| 29 | Aug-18 | 197,192 | -1.3% | 0.0% | 182,386 | -1.3% | 0.3% | 7,624 | 2.9% | 0.0% | 7,440 | 36.8% | 0.2% | 6,121 | -6.7% | -0.9% | 83,632 | -7.3% | -0.8% |
| 30 | Sep-18 | 196,054 | -1.7% | -0.6% | 181,148 | -1.7% | -0.7% | 7,532 | 1.7% | -1.2% | 7.461 | 29.2% | 0.3% | 6.070 | -6.7% | -0.8% | 82.277 | -8.5% | -1.6% |
| 31 | Oct-18 | 195,717 | -1.6% | -0.2% | 180,839 | -1.5% | -0.2% | 7,609 | 2.8% | 1.0% | 7,454 | 19.2% | -0.1% | 6,057 | -5.8% | -0.2% | 79,947 | -10.8% | -2.8% |
| 32 | Nov-18 | 195,238 | -2.3% | -0.2% | 180,348 | -2.4% | -0.3% | 7,468 | 0.2% | -1.9% | 7,551 | 14.8% | 1.3% | 6,022 | -5.9% | -0.6% | 79,319 | -10.9% | -0.8% |
| 33 | Dec-18 | 195,073 | -2.8% | -0.1% | 180,313 | -2.9% | 0.0% | 7,471 | 0.8% | 0.0% | 7,630 | 12.0% | 1.0% | 5,963 | -5.4% | -1.0% | 78,169 | -11.7% | -1.4% |
| 34 | Jan-19 | 196,159 | -2.2% | 0.6% | 181,283 | -2.3% | 0.5% | 7,458 | -2.4% | -0.2% | 7,849 | 11.1% | 2.9% | 5,941 | -5.8% | -0.4% | 78,683 | -11.0% | 0.7% |
| 35 | Feb-19 | 194,463 | -2.6% | -0.9% | 179,492 | -2.7% | -1.0% | 7,613 | -0.3% | 2.1% | 7,831 | 9.3% | -0.2% | 5,931 | -5.7% | -0.2% | 77,613 | -11.8% | -1.4% |
| 36 37 | Mar-19 | 193,087 | -3.3% | -0.7% | 178,248 | -3.4% | -0.7% | 7,550 | -1.0% | -0.8% | 7,705 | 9.0% | -1.6% 1.0% | 5,835 | -6.7% | -1.6% | 76,805 | -12.4% | -1.0% |
| 38 | Apr-19 May-19 | 192,791 | -3.2% | -0.2% | 178,012 | -3.3% | -0.1% -0.4% | 7,533 | 1.1% | 11500.0% | 7,785 | 8.8% | 0.6% | 5,865 5,891 | -6.1% | 0.5% | 76,197 75,478 | -12.5% | -0.8% |
| 39 | Jun-19 | 190,487 | -3.7% | -0.7% | 175,934 | -3.8% | -0.4% | 7,244 | -4.6% | -8.1% | 7,761 | 5.4% | -0.9% | 5,860 | -5.7% | -0.5% | 74,440 | -12.8% | -0.9% |
| 40 | Jul-19 | 190,663 | -3.3% | 0.1% | 176,125 | -3.3% | 0.1% | 7,654 | 0.8% | 5.7% | 7.788 | 4.9% | 0.3% | 5,889 | -4.4% | 0.5% | 73,970 | -12.3% | -0.6% |
| 41 | Aug-19 | 190,361 | -3.5% | -0.2% | 175,834 | -3.6% | -0.2% | 7,580 | -0.6% | -1.0% | 7,758 | 4.3% | -0.4% | 5,895 | -3.7% | 0.1% | 73,959 | -11.6% | 0.0% |
| 42 | Sep-19 | 190,385 | -2.9% | 0.0% | 175,653 | -3.0% | -0.1% | 7,552 | 0.3% | -0.4% | 7,812 | 4.7% | 0.7% | 5,893 | -2.9% | 0.0% | 73,673 | -10.5% | -0.4% |
| 43 | Oct-19 | 190,806 | -2.5% | 0.2% | 176,379 | -2.5% | 0.4% | 7,831 | 2.9% | 3.7% | 7,878 | 5.7% | 0.8% | 5,902 | -2.6% | 0.2% | 73,666 | -7.9% | 0.0% |
| 44 | Nov-19 | 191,216 | -2.1% | 0.2% | 176,722 | -2.0% | 0.2% | 7,522 | 0.7% | -3.9% | 7,912 | 4.8% | 0.4% | 5,878 | -2.4% | -0.4% | 73,084 | -7.9% | -0.8% |
| 45 | Dec-19 | 192,708 | -1.2% | 0.8% | 178,342 | -1.1% | 0.9% | 7,474 | 0.0% | -0.6% | 7,836 | 2.7% | -1.0% | 5,850 | -1.9% | -0.5% | 72,635 | -7.1% | -0.6% |
| 46 | Jan-20 | 193,435 | -1.4% | 0.4% | 179,100 | -1.2% | 0.4% | 7,624 | 2.2% | 2.0% | 7,742 | -1.4% | -1.2% | 5,794 | -2.5% | -1.0% | 72,466 | -7.9% | -0.2% |
| 47 | Feb-20 | 193,442 | -0.5% | 0.0% | 178,930 | -0.3% | -0.1% | 7,660 | 0.6% | 0.5% | 7,653 | -2.3% | -1.1% | 5,772 | -2.7% | -0.4% | 72,096 | -7.1% | -0.5% |
| 48 49 | Mar-20 Apr-20 | 194,079 201,105 | 0.5% | 0.3% | 179,510 187,079 | 0.7% | 0.3% | 7,215 | -4.4% | -5.8% 6.9% | 7,635 | -0.9% 4.1% | -0.2% 6.2% | 5,753 5,828 | -1.4% | -0.3% 1.3% | 72,139 | -6.1% 1.7% | 0.1% |
| 50 | May-20 | 201,105 | 6.8% | 1.9% | 190,988 | 7.7% | 2.1% | 7,512 | -4.7% | -2.6% | 8,063 | 2.9% | -0.5% | 5,852 | -0.0% | 0.4% | 77,965 | 3.3% | 0.7% |
| 51 | Jun-20 | 207,268 | 8.8% | 1.1% | 193,438 | 9.9% | 1.3% | 7,664 | 5.8% | 2.0% | 7,937 | 2.3% | -1.6% | 5,852 | -0.1% | 0.0% | 72,263 | -2.9% | -7.3% |
| 52 | Jul-20 | 210.042 | 10.2% | 1.3% | 190,200 | 11.4% | 1.4% | 7,479 | -2.3% | -2.4% | 7.814 | 0.3% | -1.5% | 5,771 | -2.0% | -1.4% | 69,898 | -5.5% | -3.3% |
| 53 | Aug-20 | 210,042 | 10.3% | 0.0% | 196,200 | 11.6% | 0.0% | 7,490 | -1.2% | 0.1% | 7,612 | -1.9% | -2.6% | 5,686 | -3.5% | -1.5% | 69,700 | -5.8% | -0.3% |
| 54 | Sep-20 | 215,468 | 13.2% | 2.6% | 201,788 | 14.9% | 2.8% | 7,656 | 1.4% | 2.2% | 7,542 | -3.5% | -0.9% | 5,543 | -5.9% | -2.5% | 69,992 | -5.0% | 0.4% |
| 55 | Oct-20 | 217,791 | 14.1% | 1.1% | 204,126 | 15.7% | 1.2% | 7,566 | -3.4% | -1.2% | 7,106 | -9.8% | -5.8% | 5,407 | -8.4% | -2.5% | 70,292 | -4.6% | 0.4% |
| 56 | Nov-20 | 221,424 | 15.8% | 1.7% | 207,847 | 17.6% | 1.8% | 7,536 | 0.2% | -0.4% | 6,951 | -12.1% | -2.2% | 5,337 | -9.2% | -1.3% | 70,109 | -4.1% | -0.3% |
| 57 | Dec-20 | 225,760 | 17.2% | 2.0% | 212,271 | 19.0% | 2.1% | 7,584 | 1.5% | 0.6% | 6,906 | -11.9% | -0.6% | 5,277 | -9.8% | -1.1% | 70,222 | -3.3% | 0.2% |
| 58 | Jan-21 | 227,473 | 17.6% | 0.8% | 214,040 | 19.5% | 0.8% | 7,134 | -6.4% | -5.9% | 6,605 | -14.7% | -4.4% | 5,032 | -13.2% | -4.6% | 68,883 | -4.9% | -1.9% |
| 59 | Feb-21 | 229,039 | 18.4% | 0.7% | 215,574 | 20.5% | 0.7% | 7,357 | -4.0% | 3.1% | 6,543 | -14.5% | -0.9% | 4,975 | -13.8% | -1.1% | 68,595 | -4.9% | -0.4% |
| 60 | Mar-21 | 231,212 | 19.1% | 0.9% | 217,640 | 21.2% | 1.0% | 7,268 | 0.7% | -1.2% | 6,511 | -14.7% | -0.5% | 4,953 | -13.9% | -0.4% | 69,748 | -3.3% | 1.7% |
| 61 62 | Apr-21 | 233,157 | 15.9% 14.3% | 0.8% | 219,536 220,790 | 17.3% 15.6% | 0.9% | 7,200 | -6.7% -3.3% | -0.9% 0.9% | 6,300 6,100 | -22.3% | -3.2% | 4,863 4,750 | -16.6% -18.8% | -1.8% | 69,005 68,912 | -10.9% | -1.1% |
| 63 | May-21 Jun-21 | 234,319 | 14.5% | 0.5% | 222,209 | 14.9% | 0.6% | 7,500 | -3.3% | 3.3% | 6,046 | -24.3% | -0.9% | 4,750 | -19.4% | -2.5% | 68,482 | -5.2% | -0.6% |
| 64 | Jul-21 | 237,114 | 12.9% | 0.6% | 223,461 | 13.9% | 0.6% | 7,248 | -3.1% | -3.4% | 5,983 | -23.4% | -1.0% | 4,692 | -18.7% | -0.6% | 68,250 | -2.4% | -0.3% |
| 65 | Aug-21 | 238,710 | 13.6% | 0.7% | 225,201 | 14.8% | 0.8% | 7,248 | -3.2% | 0.0% | 5,938 | -22.0% | -0.8% | 4,696 | -17.4% | 0.1% | 68,213 | -2.1% | -0.1% |
| 66 | Sep-21 | 240,511 | 11.6% | 0.8% | 226,938 | 12.5% | 0.8% | 7,666 | 0.1% | 5.8% | 5,870 | -22.2% | -1.1% | 4,678 | -15.6% | -0.4% | 68,713 | -1.8% | 0.7% |
| 67 | Oct-21 | 243,603 | 11.9% | 1.3% | 230,079 | 12.7% | 1.4% | 7,244 | -4.3% | -5.5% | 5,780 | -18.7% | -1.5% | 4,600 | -14.9% | -1.7% | 68,852 | -2.0% | 0.2% |
| 68 | Nov-21 | 246,075 | 11.1% | 1.0% | 232,474 | 11.8% | 1.0% | 7,303 | -3.1% | 0.8% | 5,752 | -17.2% | -0.5% | 4,570 | -14.4% | -0.7% | 68,903 | -1.7% | 0.1% |
| 69 | Dec-21 | 248,549 | 10.1% | 1.0% | 234,957 | 10.7% | 1.1% | 7,269 | -4.2% | -0.5% | 5,646 | -18.2% | -1.8% | 4,493 | -14.9% | -1.7% | 68,581 | -2.3% | -0.5% |
| 76 | | 1 | | | | | | - | | | | | | 1 | | | | | |
| 77 | 0.5.440 | 1 | | | 117.005 | _ | | 7.000 | ANNUA | L AVERAGE | A REAL PROPERTY AND A REAL | | | 0.001 | | | 00.046 | | |
| | SFY10 | 145,949 | 4 70/ | | 117,025 | 0.00/ | | 7,288 | 1 40/ | | 14,098 | 2.00 | | 8,284 | 6.08/ | | 99,219 | 10.00/ | |
| | SFY11 | 152,821 | 4.7% | | 119,612 | 2.2% | | 7,188 | -1.4% 0.7% | | 13,696 10,870 | -2.8% | | 8,794 | 6.2% | | 112,302 | 13.2% 3.3% | - |
| 80 | SFY12 SFY13 | 154,715 | 0.6% | | 119,832 | 8.3% | | 7,237 | -0.5% | | 8,494 | -20.6% | | 8,778 8,136 | -0.2% | | 115,987 117,899 | 3.3% | |
| 82 | SFY14 | 155,707 | 0.0% | | 132,385 | 2.1% | | 7,197 | -0.5% | | 7,449 | -12.3% | - | 7,835 | -7.3% | | 113,331 | -3.9% | - |
| | SFY15 | 184,891 | 18.7% | | 166,736 | 25.9% | | 7,145 | -1.2% | | 6,582 | -11.6% | | 7.603 | -3.0% | | 107.602 | -5.1% | - |
| · · · | SFY16 | 200,640 | 8.5% | | 184,947 | 10.9% | | 7,111 | -0.5% | | 5,584 | -15.2% | 1 | 7,201 | -5.3% | | 101,117 | -6.0% | |
| | SFY17 | 201,649 | 0.5% | | 186.381 | 0.8% | | 7.126 | 0.2% | | 4,996 | -10.5% | | 6.752 | -6.2% | | 93,907 | -7.1% | |
| | SFY18 | 199,496 | -1.1% | | 184,411 | -1.1% | | 7,500 | 5.2% | | 6,580 | 31.7% | | 6,361 | -5.8% | | 88,384 | -5.9% | |
| | SFY19 | 194,615 | -2.4% | | 179,790 | -2.5% | 1 | 7,548 | 0.6% | | 7,644 | 16.2% | | 5,977 | -6.0% | | 78,908 | -10.7% | |
| | SFY20 | 195,034 | 0.2% | | 180,675 | 0.5% | | 7,583 | 0.5% | | 7,843 | 2.6% | 1 | 5,847 | -2.2% | | 73,781 | -6.5% | |
| | SFY21 | 224,288 | 15.0% | | 210,685 | 16.6% | | 7,419 | -2.2% | | 6,836 | -12.8% | | 5,193 | -11.2% | | 69,487 | -5.8% | |
| 901 | SFY22 | 242,427 | 8.1% | | 228,852 | 8.6% | | 3,665 | -50.6% | _ | 2,914 | -57.4% | | 2,311 | -55.5% | | 34,293 | -50.6% | |

Table 15Department of Health and Human ServicesOperating StatisticsSUD Financial Activity - SUMMARYSFY 19-22 Contracts Issued and Spent as of 12.31.21

| SFY 2022 Contract Line Summary Governor Commission: | Funding | Actual Provider Contract | Provider Contract/Obligated Funds | |
|--|------------|-----------------------------|--------------------------------------|------------------------------|
| Appropriation Cls 049/074/085/102 | 11,126,667 | | | |
| Available Funds to Transfers | 0 | | | |
| Balance forward from Contract encumbrances | 7,175,954 | | | |
| Available funds brought forward from 6/30/21 | 0 | | | |
| TOTAL AVAILABLE FUNDING TO DATE: | 18,302,621 | | | |
| SFY22 Contract Encumbrances | 17,753,686 | 4,784,609 | 12,969,077 | |
| *Obligated funds not encumbered (Gov Comm Drugzar/SYC Renov) | 390,305 | | | |
| TOTAL OBLIGATED FUNDING TO DATE: | 18.143,991 | 4,784,609 | 12,969,077 | SEE Detail on following page |

*Note: Total funds available to date includes funds obligated but not yet encumbered, thus this will not match SOA

| | | Actual Provider | Provider Contract/Obligated | 1 |
|--|---|-----------------|-----------------------------|-----------------------------|
| SFY 2022 Contract Line Summary | Funding | Contract | Funds | |
| | Amount | Spent | Unspent | |
| Clinical Services | () () () () () () () () () () | | | |
| | | | | |
| Appropriation Cls 049/074/085/102 | 5,439,921 | | | |
| Available Funds to Transfers | 0 | | | |
| Balance forward from Contract encumbrances | 3,961,076 | | | |
| Available funds brought forward from 6/30/21 | 0 | | | |
| TOTAL AVAILABLE FUNDING TO DATE: | 9,400,997 | | | |
| SFY22 Contract Encumbrances | 7,166,312 | 1,813,466 | 5,352,846 | |
| TOTAL OBLIGATED FUNDING TO DATE: | 7,166,312 | 1,813,466 | 5,352,846 | SEE Detail on following pag |

TOTAL FUNDS AVAILABLE TO DATE 2,234,685

| SFY 2022 Contract Line Summary | Funding | Actual Provider Contract | Provider Contract/Obligated Funds | |
|---|-----------|-----------------------------|--------------------------------------|-----------------------------|
| este esteren in 8 a de la servicie esteren esteren esteren esteren esteren esteren esteren esteren esteren este | Amount | Spent | Unspent | |
| Prevention Services | | | | 1 |
| Appropriation Cls 049/074/085/102 | 4.075.591 | | | |
| Available Funds to Transfers | 0 | | | |
| Balance forward from Contract encumbrances | 1,294,668 | | | |
| Available funds brought forward from 6/30/21 | 0 | | | |
| TOTAL AVAILABLE FUNDING TO DATE: | 5,370,259 | | | |
| SFY22 Contract Encumbrances | 3,523,868 | 1,159,493 | 2,364,375 | |
| TOTAL OBLIGATED FUNDING TO DATE: | 3,523,868 | 1,159,493 | 2,364,375 | SEE Detail on following pag |

TOTAL FUNDS AVAILABLE TO DATE 1,846,391

Table 15 - aDepartment of Health and Human ServicesOperating StatisticsSUD Financial Activity - DETAIL BY CONTRACT - CLINICAL SERVICE FUNDSSFY 19-22 Contracts Issued and Spent as of 12.31.21GOVERNOR COMMISSION FUNDED SERVICES CONTRACTS ONLY

| PO | | Description | Provider | Expenses Paid SFY22 | Remaining Encumbrance |
|---------|--|---|--------------------------------|------------------------|-----------------------|
| | Refund Checks/ | | | (330,613.65) | - |
| | 1075975 Community Sup | port after Incarceration | ADMINISTRATIVE OFFICE COURTS | 607,549.32 | 807,109.61 |
| | 1064835 Funding to Door | way to support those that aren't covered with SOR | ANDROSCOGGIN VALLEY HOSPITAL | 1,944.00 | 23,056.00 |
| | 1076202 Data Collection | & Analysis | ARKANSAS FDN FOR MEDICAL CARE | 113,267.91 | 360,924.54 |
| | | Disorder Treatment | BETTER LIFE PARTNERS INC | | - |
| | 1077969 Substance Use | | BRIDGE STREET RECOVERY LLC | - | 213,720.00 |
| | | way to support those that aren't covered with SOR | CATHOLIC MEDICAL CENTER | 76,403.59 | 156,036.56 |
| | 1063330 Home Visits | | CENTRAL NH VNA & HOSPICE | 7,230.00 | 17,161.00 |
| | | way to support those that aren't covered with SOR | CHESHIRE MEDICAL CENTER | 59,530.42 | 8,849.39 |
| | TBD Substance Use | | CHESHIRE MEDICAL CENTER | 00,000.12 | 60,015.00 |
| | 1073073 Substance Misuse | | CITY DOVER | 13.596.83 | 53,716.47 |
| | 1063325 Home Visits | among children awareness | COMMUNITY ACTION PARTNERSHIP | 18,483.90 | 68,639.34 |
| | | | COMMUNITY ACTION PROGRAM | 10,403.90 | 73.013.00 |
| | 1063324 Home Visits 1062982 Substance Use | | COMMUNITY COUNCIL OF NASHUA | - | 962.00 |
| | | | | - | |
| | 1062982 Substance Use | | COMMUNITY COUNCIL OF NASHUA NH | 1,608.54 | 28,144.00 |
| | 1064885 Funding to Door | way to support those that aren't covered with SOR | CONCORD HOSPITAL | 37,948.66 | 32,590.11 |
| | Funding to Door | way to support those that aren't covered with SOR | CONCORD HOSPITAL - LACONIA | 28,735.46 | 117,226.54 |
| | 1077603 Substance Use | | COUNTY OF GRAFTON | 34,558.88 | 64,632.00 |
| | | way to support those that aren't covered with SOR | DARTMOUTH HITCHCOCK MEDICAL | 17,044.07 | 13,749.24 |
| | 1071712 School Climate | | DEPT OF EDUCATION | - | 78,732.89 |
| | 1076465 Multi Tier Syster | n | DEPT OF EDUCATION | 30,847.75 | 858,273.95 |
| | 1077574 Purple Heart | | DEPT OF EDUCATION | 2,187.00 | 305,813.00 |
| | 1077575 Prevention & Int | ervention NH School Dist | DEPT OF EDUCATION | 72,645.73 | 359,931.54 |
| | Ask the Question | n | DEPT OF MIL & VET SVS | - | 105,000.00 |
| | 1077330 Substance Use | Disorder Treatment | DISMAS HOME OF NEW HAMPSHIRE | 8,731.00 | 64,884.25 |
| | 1077602 Substance Use | Disorder Treatment | EASTER SEALS OF NH INC | 63,815.09 | 443,712.05 |
| 063327/ | 1063328 Home Visits | | FAMILY RESOURCE CTR GORHAM | _ | 4,994,96 |
| | 1077333 Substance Use | Disorder Treatment | FIT-NHNH INC | 64,936.12 | 310,435.55 |
| | 1053365 MAT in the Com | | FOUNDATION F/HEALTH COMMUNITIE | 291,894.06 | 940.028.46 |
| | TBD Professional Aw | | FOUNDATION F/HEALTH COMMUNITIE | 201,001.00 | 50,000.00 |
| 3D | Student Assistar | | FRANKLIN SCHOOL DISTRICT | | 75,667.00 |
| 50 | 1081553 Homeless Outre | | FRIENDS OF RECOVERY - NH | 4,611.28 | 39,138.72 |
| | 1081549 Homeless Outre | | GOODWIN COMMUNITY HEALTH | 4,011.20 | 43,750.00 |
| | | | GOODWIN COMMUNITY HEALTH | 36,044.54 | 102,782.88 |
| | 1078143 Family Support (| | GOODWIN COMMONITY HEALTH | 50,044.54 50,145.94 | 102,782.88 |
| а | Governor's Advi | | | | |
| | 1081550 Homeless Outre | | GRANITE PWY DOORWAY MANCHESTE | 10,440.10 | 33,309.90 |
| | 1077577 Recovery Friend | | GRANITE UNITED WAY | 232,380.59 | 501,071.69 |
| | 1081551 Homeless Outre | | GREATER TILTON AREA FAMILY RES | 4,900.52 | 38,849.48 |
| | 1057974 Tech Assistance | | GROWTH PARTNERS LLC | 135,191.99 | 354,262.09 |
| | 1063242 Substance Use | | GRTR NASHUA CNCL ON ALCOHOLISM | - | 17,077.10 |
| | 1077604 Substance Use | | HARBOR CARE | 27,692.23 | 141,021.21 |
| | | Support Svs-Facilitating Org | HARBOR HOMES INC | 1,061,577.76 | 1,878,708.42 |
| | 1077331 Substance Use I | Disorder Treatment | HEADREST | 2,990.30 | 96,129.50 |
| | 1063331 Home Visits | | HOME HEALTH HOSPICE & COMM SVS | 7,814.00 | - |
| | 1063243 Substance Use I | Disorder Treatment | HOPE ON HAVEN HILL | 7,858.39 | 92,660.91 |
| | 1057942 Home Visits Sup | | JSI RESEARCH & TRNG INST | 61,401.22 | 934.80 |
| | | in/Svs to Science/Prevention Ad | JSI RESEARCH & TRNG INST | 641,678.78 | 589,045.48 |
| | | | LIQUOR COMMISSION | 31,488.06 | 120,850.36 |

Table 15 - a Department of Health and Human Services Operating Statistics SUD Financial Activity - DETAIL BY CONTRACT - CLINICAL SERVICE FUNDS SFY 19-22 Contracts Issued and Spent as of 12.31.21 GOVERNOR COMMISSION FUNDED SERVICES CONTRACTS ONLY

| PO # | Description | Provider | Expenses Paid SFY22 | Remaining Encumbrance |
|--------------------|--|--------------------------------|---------------------|-----------------------|
| 1064836 Funding | to Doorway to support those that aren't covered with SOR | LITTLETON HOSPITAL ASSOCIATION | - | 25,000.00 |
| 1064837 Funding | to Doorway to support those that aren't covered with SOR | LRG HEALTHCARE | - | 10,000.00 |
| 1067994 Prevent | & Mitigate Adverse Childhood Experiences | NEW HAMPSHIRE CHILDREN'S TRUST | 52,413.45 | 54,502.11 |
| 1076082 Traning | | NH ALCOHOL&DRUG ABUSE COUNSELF | 71,743.30 | 53,768.59 |
| 1070177 Prevent a | & Mitigate Adverse Childhood Experiences | NH COALITION AGAINST DOMESTIC | 164,049.57 | 263,001.51 |
| 1070719 Recovery | y Housing Certification and Rental Assistance | NH COALITION OF RECOVERY RESID | 160,975.61 | 485,581.88 |
| 1070611 Life of an | Athlete Program | NH INTERSCHOLASTIC ATHLETIC | 7,792.91 | 511,739.99 |
| 1053697 NH Juve | nile Diversion Program | NH JUV COURT DIVERSION NETWORK | 85,833.15 | 292,274.77 |
| 1081554 Professio | onal Awareness Campaign | NH MEDICAL SOCIETY | - | 50,000.00 |
| 1081739 Professio | onal Awareness Campaign | NH PROVIDERS ASSOCIATION | 25,000.00 | 25,000.00 |
| 1056422 Prevention | on Direct Svs | NH TEEN INST PREVENTION | 99,399.26 | 207,229.75 |
| 1058007 Prevention | on Direct Svs | NORTH COUNTRY EDUCATION SVCS | 101,681.11 | 103,127.40 |
| 1077329 Substand | e Use Disorder Treatment | NORTH COUNTRY HEALTH CONSORTIN | - | 39,958.77 |
| 1077329 Student / | Assistance | NORTH COUNTRY HEALTH CONSORTIN | 766.91 | 74,233.09 |
| 1062985 Substand | ce Use Disorder Treatment | PHOENIX HOUSE OF NEW ENGLAND | 70,937.55 | 20,661.00 |
| 1048758 Mentorsh | nip Program | PREVENTION CERTIFICATION BOARD | 4,450.00 | 17,618.08 |
| 1058002 Prevention | on Direct Svs | SALEM BOYS & GIRLS CLUB | 67,718.00 | 275,945.72 |
| 1077606 Substand | e Use Disorder Treatment | SE NH ALCOHOL & DRUG ABUSE SVS | - | 195,027.37 |
| 1064304 Student / | Assistance Program | SECOND START | 28,081.88 | 171,918.12 |
| 1072945 Funding | to Doorway to support those that aren't covered with SOR | SOUTHERN NH MEDICAL CENTER | 89,761.45 | 4,428.55 |
| 1075470 Preventio | on Direct Svs | THE UPPER ROOM | 45,388.61 | 50,668.98 |
| 1063329 Home Vis | sits | TLC FAMILY RESOURCE CTR | 24,992.68 | 45,007.32 |
| 1063326 Home Vis | sits | WAYPOINT | - | 49,195.20 |
| 1069265 Funding | to Doorway to support those that aren't covered with SOR | WENTWORTH-DOUGLASS HOSPITAL | 106,700.00 | 82,169.00 |
| 1077334 Substand | e Use Disorder Treatment | WEST CENTRAL SVS INC | 88.00 | 5,132.49 |
| 1056421 Prevention | on Direct Svs | YOUTH COUNCIL | 38,275.44 | 109,276.47 |
| 3382 - G | overnor Commission | | 4,784,609.26 | 12,969,077.15 |

Table 15 - b Department of Health and Human Services Operating Statistics SUD Financial Activity - DETAIL BY CONTRACT - CLINICAL SERVICE FUNDS SFY 19-22 Contracts Issued and Spent as of 12.31.21 CLINICAL SERVICES CONTRACTS ONLY

| PO# | Description | Provider | Expenses Paid SFY22 | Remaining Encumbrance |
|---------|---------------------------------|-------------------------------|---------------------|------------------------------|
| | Refund checks/Adjustments | | 26,427.14 | |
| 1076202 | | ARKANSAS FDN FOR MEDICAL CARE | 37,756.03 | 120,308.27 |
| | Substance Use Disorder Treatmer | | | - |
| | MAT Services | BI-STATE PRIMARY CARE ASSN | 1,428.27 | - |
| 1077969 | Substance Use Disorder Treatmer | BRIDGE STREET RECOVERY LLC | - | 452,947.00 |
| 1081693 | Substance Use Disorder Treatmer | CHESHIRE MEDICAL CENTER | - | 127,193.00 |
| 1073698 | Safe Station | CITY OF MANCHESTER | 103,572.60 | 166,598.21 |
| 1077576 | Substance Use Disorder Treatmen | COMMUNITY COUNCIL OF NASHUA | 3,688.56 | 61,399.00 |
| 1077603 | Substance Use Disorder Treatmer | COUNTY OF GRAFTON | 52,535.86 | 150,206.60 |
| 1077330 | | DISMAS HOME OF NEW HAMPSHIRE | 18,519.00 | 111,442.00 |
| 1077602 | Substance Use Disorder Treatmer | EASTER SEALS OF NH INC | 244,710.26 | 1,203,911.08 |
| 1062818 | SUD Sub System | FEI.COM INC | - | 53,948.50 |
| 1077333 | Substance Use Disorder Treatmen | FIT-NHNH INC | 47,831.40 | 868,342.20 |
| 1075974 | MAT in the Community | FOUNDATIONS COUNSELING | 36,564.61 | 34,550.22 |
| 1081586 | Technical Assistance | GROWTH PARTNERS LLC | 307,859.07 | 13,505.93 |
| 1063242 | Substance Use Disorder Treatmen | GRTR NASHUA CNCL ON ALCOHOLIS | | 2,785.75 |
| 1075288 | PRSS - FO | HARBOR CARE | 493,550.76 | 827,040.72 |
| 1077604 | Substance Use Disorder Treatmen | HARBOR HOMES INC | 137,268.57 | 178,117.76 |
| 1077331 | Substance Use Disorder Treatmen | HEADREST | 38,225.86 | 81,834.24 |
| 1077605 | Substance Use Disorder Treatmen | | 18,706.38 | 171,162.32 |
| 1065160 | Gov Comm Admin/Prevention Ad/ | JSI RESEARCH & TRNG INST | 1,942.95 | 36,515.09 |
| 1076082 | | NH ALCOHOL&DRUG ABUSE COUNS | 28,324.72 | 92,301.93 |
| 1077329 | Substance Use Disorder Treatmer | NORTH COUNTRY HEALTH CONSOR | - | 180,692.70 |
| 1077332 | Substance Use Disorder Treatmer | PHOENIX HOUSE OF NEW ENGLAND | 193,929.17 | - |
| 1077606 | Substance Use Disorder Treatmer | SE NH ALCOHOL & DRUG ABUSE SV | 20,404.88 | 368,383.66 |
| 1071017 | MLADC | THERESA MCCAFFERTY | - | 37,665.00 |
| 1077334 | Substance Use Disorder Treatmer | WEST CENTRAL SVS INC | 220.00 | 11,994.47 |
| | · · · · | (blank) | | |
| | 3384 - Clincial Svs (Treatment) | | 1,813,466.09 | 5,352,845.65 |

Table 15 - c Department of Health and Human Services Operating Statistics SUD Financial Activity - DETAIL BY CONTRACT - CLINICAL SERVICE FUNDS SFY 19-22 Contracts Issued and Spent as of 12.31.21 PREVENTION SERVICES CONTRACTS ONLY

| Refund checks/Adjustments(328.91)1068196Reg Public Health NetworkCHESHIRE COUNTY20,901.501081693Reg Public Health NetworkCHESHIRE MEDICAL CENTER24,041.551068192Reg Public Health NetworkCITY OF MANCHESTER77,444.621070165Reg Public Health NetworkCITY OF NASHUA57,379.561064305Student Assistance ProgramCITY OF ROCHESTER-1065162Student Assistance ProgramCLAREMONT SCHOOL DISTRICT-1075456Student Assistance ProgramCONWAY SCHOOL DISTRICT SAU 970,000.001070241/1070662Reg Public Health NetworkDARTMOUTH HITCHCOCK MEDICAL107,803.851058310Student Assistance ProgramFARMINGTON SCHOOL DISTRICT-1068193Reg Public Health NetworkGOODWIN COMMUNITY HEALTH66,576.43107026/1070239/T07024/2Reg Public Health NetworkGRANITE UNITED WAY195,551.311058311Student Assistance ProgramLACONIA SCHOOL DISTRICT12,092.991068197Reg Public Health NetworkLAKES REGION PARTNERSHIP FOR66,916.261068191Reg Public Health NetworkLAMPREY HEALTH CARE31,348.87 | Encumbrance |
|---|----------------|
| 1081693Reg Public Health NetworkCHESHIRE MEDICAL CENTER24,041.551068192Reg Public Health NetworkCITY OF MANCHESTER77,444.621070165Reg Public Health NetworkCITY OF NASHUA57,379.561064305Student Assistance ProgramCITY OF ROCHESTER-1065162Student Assistance ProgramCLAREMONT SCHOOL DISTRICT-1075456Student Assistance ProgramCONWAY SCHOOL DISTRICT SAU 970,000.001070241/1070662Reg Public Health NetworkDARTMOUTH HITCHCOCK MEDICAL107,803.851058309Student Assistance ProgramFARMINGTON SCHOOL DISTRICT-1068193Reg Public Health NetworkGOODWIN COMMUNITY HEALTH66,576.431070226/1070239/Totol Health NetworkGRANITE UNITED WAY195,551.311058311Student Assistance ProgramLACONIA SCHOOL DISTRICT12,092.991068197Reg Public Health NetworkLAKES REGION PARTNERSHIP FOR66,916.261068191Reg Public Health NetworkLAMPREY HEALTH CARE31,348.87 | - |
| 1068192Reg Public Health NetworkCITY OF MANCHESTER77,444.621070165Reg Public Health NetworkCITY OF NASHUA57,379.561064305Student Assistance ProgramCITY OF ROCHESTER-1065162Student Assistance ProgramCLAREMONT SCHOOL DISTRICT-1075456Student Assistance ProgramCONWAY SCHOOL DISTRICT SAU 970,000.001070241/1070662Reg Public Health NetworkDARTMOUTH HITCHCOCK MEDICAL107,803.851058309Student Assistance ProgramFARMINGTON SCHOOL DISTRICT-1068193Reg Public Health NetworkGOODWIN COMMUNITY HEALTH66,576.431070242Reg Public Health NetworkGRANITE UNITED WAY195,551.311058311Student Assistance ProgramLACONIA SCHOOL DISTRICT12,092.991068197Reg Public Health NetworkLAKES REGION PARTNERSHIP FOR66,916.261068191Reg Public Health NetworkLAMPREY HEALTH CARE31,348.87 | 77,114.40 |
| 1070165Reg Public Health NetworkCITY OF NASHUA57,379.561064305Student Assistance ProgramCITY OF ROCHESTER-1065162Student Assistance ProgramCLAREMONT SCHOOL DISTRICT-1075456Student Assistance ProgramCONWAY SCHOOL DISTRICT SAU 970,000.001070241/1070662Reg Public Health NetworkDARTMOUTH HITCHCOCK MEDICAL107,803.851058309Student Assistance ProgramFARMINGTON SCHOOL DISTRICT-1068193Reg Public Health NetworkGOODWIN COMMUNITY HEALTH66,576.431070242Reg Public Health NetworkGRANITE UNITED WAY195,551.311058311Student Assistance ProgramLACONIA SCHOOL DISTRICT12,092.991068197Reg Public Health NetworkLAKES REGION PARTNERSHIP FOR66,916.261068191Reg Public Health NetworkLAMPREY HEALTH CARE31,348.87 | 109,944.45 |
| 1070165Reg Public Health NetworkCITY OF NASHUA57,379.561064305Student Assistance ProgramCITY OF ROCHESTER-1065162Student Assistance ProgramCLAREMONT SCHOOL DISTRICT-1075456Student Assistance ProgramCONWAY SCHOOL DISTRICT SAU 970,000.001070241/1070662Reg Public Health NetworkDARTMOUTH HITCHCOCK MEDICAL107,803.851058309Student Assistance ProgramFARMINGTON SCHOOL DISTRICT-1068193Reg Public Health NetworkGOODWIN COMMUNITY HEALTH66,576.431070242Reg Public Health NetworkGRANITE UNITED WAY195,551.311058311Student Assistance ProgramLACONIA SCHOOL DISTRICT12,092.991068197Reg Public Health NetworkLAKES REGION PARTNERSHIP FOR66,916.261068191Reg Public Health NetworkLAMPREY HEALTH CARE31,348.87 | 136,566.01 |
| 1065162Student Assistance ProgramCLAREMONT SCHOOL DISTRICT-1075456Student Assistance ProgramCONWAY SCHOOL DISTRICT SAU 970,000.001070241/1070662Reg Public Health NetworkDARTMOUTH HITCHCOCK MEDICAL107,803.851058309Student Assistance ProgramFARMINGTON SCHOOL DISTRICT-1058310Student Assistance ProgramFRANKLIN SCHOOL DISTRICT-1068193Reg Public Health NetworkGOODWIN COMMUNITY HEALTH66,576.431070242Reg Public Health NetworkGRANITE UNITED WAY195,551.311058311Student Assistance ProgramLACONIA SCHOOL DISTRICT12,092.991068197Reg Public Health NetworkLAKES REGION PARTNERSHIP FOR66,916.261068191Reg Public Health NetworkLAMPREY HEALTH CARE31,348.87 | 114,717.42 |
| 1075456Student Assistance ProgramCONWAY SCHOOL DISTRICT SAU 970,000.001070241/1070662Reg Public Health NetworkDARTMOUTH HITCHCOCK MEDICAL107,803.851058309Student Assistance ProgramFARMINGTON SCHOOL DIST SAU 61-1058310Student Assistance ProgramFRANKLIN SCHOOL DISTRICT-1068193Reg Public Health NetworkGOODWIN COMMUNITY HEALTH66,576.431070726/1070239/TotopagaIACONIA SCHOOL DISTRICT195,551.311058311Student Assistance ProgramLACONIA SCHOOL DISTRICT12,092.991068197Reg Public Health NetworkLAKES REGION PARTNERSHIP FOR66,916.261068191Reg Public Health NetworkLAMPREY HEALTH CARE31,348.87 | |
| 1070241/1070662Reg Public Health NetworkDARTMOUTH HITCHCOCK MEDICAL107,803.851058309Student Assistance ProgramFARMINGTON SCHOOL DIST SAU 61-1058310Student Assistance ProgramFRANKLIN SCHOOL DISTRICT-1068193Reg Public Health NetworkGOODWIN COMMUNITY HEALTH66,576.431070242Reg Public Health NetworkGRANITE UNITED WAY195,551.311058311Student Assistance ProgramLACONIA SCHOOL DISTRICT12,092.991068197Reg Public Health NetworkLAKES REGION PARTNERSHIP FOR66,916.261068191Reg Public Health NetworkLAMPREY HEALTH CARE31,348.87 | - |
| 1070241/1070662Reg Public Health NetworkDARTMOUTH HITCHCOCK MEDICAL107,803.851058309Student Assistance ProgramFARMINGTON SCHOOL DIST SAU 61-1058310Student Assistance ProgramFRANKLIN SCHOOL DISTRICT-1068193Reg Public Health NetworkGOODWIN COMMUNITY HEALTH66,576.431070242Reg Public Health NetworkGRANITE UNITED WAY195,551.311058311Student Assistance ProgramLACONIA SCHOOL DISTRICT12,092.991068197Reg Public Health NetworkLAKES REGION PARTNERSHIP FOR66,916.261068191Reg Public Health NetworkLAMPREY HEALTH CARE31,348.87 | 70,000.00 |
| 1058309Student Assistance ProgramFARMINGTON SCHOOL DIST SAU 611058310Student Assistance ProgramFRANKLIN SCHOOL DISTRICT1068193Reg Public Health NetworkGOODWIN COMMUNITY HEALTH107026/1070239/66,576.431070242Reg Public Health NetworkGRANITE UNITED WAY1058311Student Assistance ProgramLACONIA SCHOOL DISTRICT1068197Reg Public Health NetworkLAKES REGION PARTNERSHIP FOR1068191Reg Public Health NetworkLAMPREY HEALTH CARE1068191Reg Public Health NetworkLAMPREY HEALTH CARE | 252,687.25 |
| 1058310 Student Assistance Program FRANKLIN SCHOOL DISTRICT 1068193 Reg Public Health Network GOODWIN COMMUNITY HEALTH 66,576.43 1070726/1070239/ 1070242 Reg Public Health Network GRANITE UNITED WAY 195,551.31 1058311 Student Assistance Program LACONIA SCHOOL DISTRICT 12,092.99 1068197 Reg Public Health Network LAKES REGION PARTNERSHIP FOR 66,916.26 1068191 Reg Public Health Network LAMPREY HEALTH CARE 31,348.87 | - |
| 1068193Reg Public Health NetworkGOODWIN COMMUNITY HEALTH66,576.431070726/1070239/ | - |
| 1070726/1070239/1070726/1070239/1070242Reg Public Health NetworkGRANITE UNITED WAY195,551.311058311Student Assistance ProgramLACONIA SCHOOL DISTRICT12,092.991068197Reg Public Health NetworkLAKES REGION PARTNERSHIP FOR66,916.261068191Reg Public Health NetworkLAMPREY HEALTH CARE31,348.87 | 126,637.54 |
| 1058311Student Assistance ProgramLACONIA SCHOOL DISTRICT12,092.991068197Reg Public Health NetworkLAKES REGION PARTNERSHIP FOR66,916.261068191Reg Public Health NetworkLAMPREY HEALTH CARE31,348.87 | |
| 1058311Student Assistance ProgramLACONIA SCHOOL DISTRICT12,092.991068197Reg Public Health NetworkLAKES REGION PARTNERSHIP FOR66,916.261068191Reg Public Health NetworkLAMPREY HEALTH CARE31,348.87 | 382,445.92 |
| 1068197 Reg Public Health Network LAKES REGION PARTNERSHIP FOR 66,916.26 1068191 Reg Public Health Network LAMPREY HEALTH CARE 31,348.87 | |
| 1068191 Reg Public Health Network LAMPREY HEALTH CARE 31,348.87 | 110,320.66 |
| | 149,965.36 |
| 1070902 Surveillance on Youth (SYNAR LIQUOR COMMISSION 20,943.90 | 88,566.69 |
| 1075469 Student Assistance Program MANCHESTER SCHOOL DIST SAU 37 24,787.56 | |
| 1070241/1070662 Reg Public Health Network MARY HITCHCOCK MEMORIAL HOSPIT | 38,481.19 |
| 1068190 Reg Public Health Network MID-STATE HEALTH CTR 58,179.88 | 139,052.37 |
| 1058318 Student Assistance Program MONADNOCK FAMILY SVS - | |
| 1065161 Student Assistance Program NEWPORT SCHOOL DIST SAU 43 11,400.00 | 168,600.00 |
| 1064306 Student Assistance Program NORTH COUNTRY EDUCATION SVCS 26,509.17 | |
| 1064300 Student Assistance Program NORTH COUNTRY HEALTH CONSORTI 121,912.95 | 111,485.69 |
| 1068199 Reg Public Health Network NORTH COUNTRY HEALTH CONSORTI | - |
| 1058319 Student Assistance Program RAYMOND SCHOOL DISTRICT SAU 33 20,497.95 | - |
| 1064303 Student Assistance Program SANBORN REG SCHOOL DIST SAU 17 21,557.10 | 37,707.29 |
| 1064299 Student Assistance Program SAU 64-MILTON - | 76,366.00 |
| 1056785 Student Assistance Program SEACOAST MENTAL HEALTH CTR INC 30,262.00 | 60,538.00 |
| 1064302 Student Assistance Program SEACOAST YOUTH SERVICES 48,163.64 | 58,166.12 |
| 1064304 Student Assistance Program SECOND START 17,659.29 | 28.27 |
| 1069090 Student Assistance Program THE CITY OF PORTSMOUTH 27,891.63 | 54,984.36 |
| 3380-Prevention Svs Grand Total \$1,159,493.10 | \$2,364,374.99 |

Table 16 Department of Health and Human Services Operating Statistics SUD Caseloads

Unique Clients Receiving Any SUD Services by Service Month

| - | MEDICAID | Non- Medicaid SUD FUNDED |
|-----------------|-----------------------|-----------------------------|
| Paid Year Month | Unique Clients | With Paid Claims |
| 2018-07 | 4,431 | 460 |
| 2018-08 | 4,533 | 495 |
| 2018-09 | 4,262 | 437 |
| 2018-10 | 4,591 | 545 |
| 2018-11 | 4,638 | 408 |
| 2018-12 | 4,948 | 389 |
| 2019-01 | 6,106 | 378 |
| 2019-02 | 6,485 | 353 |
| 2019-03 | 7,322 | 451 |
| 2019-04 | 7,088 | 423 |
| 2019-05 | 7,490 | 443 |
| 2019-06 | 7,678 | 411 |

| 2019-07 | 7,807 | 259 |
|--------------------------------|-------|-----|
| 2019-08 | 7,658 | 378 |
| 2019-09 | 7,505 | 373 |
| 2019-10 | 7,303 | 388 |
| 2019-11 | 7,174 | 403 |
| 2019-12 | 8,109 | 460 |
| 2020-01 | 8,552 | 538 |
| 2020-02 | 8,088 | 507 |
| 2020-03 | 8,317 | 547 |
| 2020-04 | 8,096 | 410 |
| 2020-05 | 8,011 | 576 |
| 2020-06 | 8,413 | 363 |
| SFY 20 YTD COUNTS UNDUPLICATED | | |

| 2020-07 | 8,351 | 413 |
|--------------------------------|-------|-----|
| 2020-08 | 8,285 | 360 |
| 2020-09 | 8,436 | 341 |
| 2020-10 | 8,552 | 206 |
| 2020-11 | 8,679 | 197 |
| 2020-12 | 8,558 | 215 |
| 2021-01 | 8,219 | 274 |
| 2021-02 | 8,299 | 194 |
| 2021-03 | 9,155 | 260 |
| 2021-04 | 9,774 | 204 |
| 2021-05 | 9,898 | 265 |
| 2021-06 | 9,042 | 197 |
| SFY 21 YTD COUNTS UNDUPLICATED | | |

| 2021-07 | 9,107 | 188 |
|--------------------------------|-------|-----|
| 2021-08 | 9,306 | 298 |
| 2021-09 | 9,961 | 250 |
| 2021-10 | 9.174 | * |
| 2021-11 | | - |
| 2021-12 | | |
| SFY 22 YTD COUNTS UNDUPLICATED | | |

*BDAS can no longer obtain this count in the

Prepared by DHHS - OQAI - DA Andrew

Non -medicaid SUD WITS: BDAS NH Web Information Technology System (WITS) SFY 2017 Prepared by Mike Rogers, BDAS

STATE OF NEW HAMPSHIRE 2 and 2.7 RCVD



* * *

GOVERNOR'S OFFICE

FIS 22 086

Sam

for

Late Item

EMERGENCY RELIEF AND RECOVERY

February 11, 2022

The Honorable Karen Umberger, Chairman Fiscal Committee of the General Court State House Concord, New Hampshire 03301

His Excellency, Governor Christopher T. Sununu and the Honorable Council State House Concord, New Hampshire 03301

REQUESTED ACTION

Pursuant to RSA 14:30-a VI, authorize the Governor's Office For Emergency Relief and Recovery (GOFERR) to accept and expend \$30,032,503 in American Rescue Plan Act (ARPA) Emergency Rental Assistance (ERA2) financial assistance funds to fund the New Hampshire Emergency Rental Assistance Program (NHERAP), effective upon Fiscal Committee and Governor and Council approval through June 30, 2023. This is an allowable use of ERA Housing Stability Services funds under ARPA, section 3201(d) to provide financial assistance to eligible households, not to exceed 18 months, including the payment of rent, rental arrears, utilities and home energy costs, utilities and home energy costs arrears, and other expenses related to housing as allowed by U.S. Treasury to help keep households stably housed. 100% Federal Funds.

Funds are to be budgeted in FY2022 in the following account:

| 01-02-002-020210-24310000 Assistance Fund | ARP Rental | <u>FY2022</u> | <u>FY2022</u> | <u>FY2022</u> |
|--|------------|-------------------------------|-------------------|---------------------------------|
| CLASS | ACCOUNT | CURRENT MODIFIED BUDGET | BUDGET REQUEST | <u>REVISED</u> <u>BUDGET</u> |
| EXPENDITURES | | | | |
| 040 – Indirect Costs | 501587 | \$7,500 | \$2,500 | \$10,000 |
| 041 - Audit Fund Set Aside | 500801 | \$45,414 | \$30,003 | \$75,417 |
| 072 – Grants Federal | 500575 | \$45,408,330 | \$30,000,000 | \$75,408,330 |
| TOTAL EXPENSES | | \$45,461,244 | \$30,032,503 | \$75,493,747 |
| SOURCE OF FUNDS | | | | |
| 000 – Federal Funds | 400338 | \$45,461,244 | \$30,032,503 | \$75,493,747 |
| TOTAL REVENUE | | \$45,461,244 | \$30,032,503 | \$75,493,747 |

The Honorable Karen Umberger, Chairman Fiscal Committee of the General Court

His Excellency, Governor Christopher T. Sununu and the Honorable Council Page 2 of 3

EXPLANATION

GOFERR is requesting to accept and expend \$30,032,503 in American Rescue Plan Act (ARPA), Emergency Rental Assistance (ERA2) financial assistance funds to support the New Hampshire Emergency Rental Assistance Program (NHERAP).

Housing stability and access to affordable housing were a problem in New Hampshire before the pandemic and they have been exacerbated by it. More than 50 percent of New Hampshire households reported losing at least some income as a result of the pandemic. As a result, many tenants fell behind in rent, putting their housing at risk, and stressing the finances of landlords as well.

NHERAP provides financial assistance and housing stability services to eligible households that have lost income or experienced other financial hardship because of the Coronavirus Disease 2019 (COVID-19) pandemic, including the payment of (i) rent, (ii) rental arrears, (iii) utilities and home energy costs, (iv) utilities and home energy costs arrears, and (v) other expenses related to housing.

To date, NHERAP has been funded from federal funds made available pursuant to Section 501(a) of Division N of the Consolidated Appropriations Act of 2021 (ERA1). ERA2 provides the same financial assistance provided under ERA1 for a greater number of households. Under ERA1, an eligible household must have experienced a reduction in household income, incurred significant costs, or experienced other financial hardship *due to* COVID-19. ERA2 has the potential to serve a greater number of households because an eligible household need only show that it experienced a reduction in household income, incurred significant costs, or experienced other financial hardship *due to* COVID-19. ERA2 has the potential hardship *during* COVID-19. Additionally, under ERA2 households may receive 3 additional months of assistance. Further, while the State has not yet expended all of the ERA1 funds allocated, switching to ERA2 at this time will allow the State an opportunity to maintain its full allocation under ERA2 funding and expand the uses of that funding to include "affordable rental housing and eviction prevention activities, as defined by [U.S. Treasury] serving very low-income families."

NHERAP is administered by New Hampshire Housing Finance Authority (NHHFA), in collaboration with the Governor's Office For Emergency Relief and Recovery (GOFERR). NHHFA is working with the five regional Community Action Partnerships (CAPs), which are accepting and processing applications and payments for the program.

All sub-grantees selected by NHHFA shall use the funding only to address NHERAP allowable costs.

Funds are budgeted as follows:

Class 040 – Indirect Costs Class 041 – Audit Fund Set-Aside - .001 of federal funds payable to DAS for audit fees Class 072 – Grants out of Federal Funds as described in the explanation The Honorable Karen Umberger, Chairman Fiscal Committee of the General Court

His Excellency, Governor Christopher T. Sununu and the Honorable Council Page 3 of 3

In the event that Federal Funds become no longer available, General Funds will not be requested to support this program.

Respectfully submitted,

-> 5

Taylor Caswell Executive Director



\star ★ \star GOVERNOR'S OFFICE ______ for _____ **EMERGENCY RELIEF & RECOVERY**

GOFERR - CARES Act Funds Overview All funds as of February 11, 2022

| Fund Name | Program Name | |
|---|---|--------------|
| Administrative Budget | Administrative Budget | \$3,387,352 |
| Agency Support | Board of Tax and Land Appeals | \$9,023 |
| | Call Center Support Services for NHES | \$4,317,395 |
| | Department of Information Technology | \$4,748,582 |
| | Department of Safety | \$511,225 |
| | DHHS COVID-19 Support Funds | \$22,725,199 |
| | Mutual Link | \$1,853,685 |
| | New Hampshire Liquor Commission Employee Wage Enhancement | \$1,388,745 |
| | NH DOE iLearnNH System | \$1,251,056 |
| | NHES Support | \$250,000 |
| | State Agency COVID Related Reimbursements | \$15,480,816 |
| Agriculture COVID-19 Relief Fund | Agriculture COVID-19 Relief Fund | \$6,992,378 |
| Connecting New Hampshire - Emergency Broadband Expansion Program | Connecting New Hampshire - Emergency Broadband Expansion Program | \$13,083,527 |
| COVID Business Expense Relief | COVID Business Expense Relief | \$11,803,436 |
| Domestic and Sexual Violence Relief Program | Domestic and Sexual Violence Relief Program | \$600,000 |
| First Responder & Correctional Officer Incentive Stipend Program | First Responder & Correctional Officer Incentive Stipend Program | \$19,863,219 |
| General Court COVID-19 Expense Reimbursement | General Court COVID-19 Expense Reimbursement | \$537,348 |
| Healthcare System Relief Fund | Healthcare Provider Relief Program | \$89,738,947 |
| | Long Term Care Provider Program | \$26,059,577 |
| Hospital Reimbursement for Covid-19 Surge | Hospital Reimbursement for Covid-19 Surge | \$8,540,545 |
| Housing Relief Fund | Housing Relief Fund | \$14,952,550 |
| Inter-City Transportation Program | Inter-City Transportation Program | \$7,500,000 |
| Live Venue Relief Program | 2021 Live Venue Relief Program | \$1,493,017 |
| | Live Venue Relief Program | \$12,078,762 |
| Lodging Relief Program | Lodging Relief Program | \$9,214,439 |

| Fund Name | Program Name | |
|---|--|---------------|
| Long Term Care Relief | Long Term Care Relief | \$7,667,500 |
| Long Term Care Stabilization Program | Long Term Care Stabilization Program | \$98,145,900 |
| Main Street Relief Fund | Main Street Relief 2.0 | \$99,196,581 |
| | Main Street Relief Fund | \$326,993,846 |
| | Self Employed Livelihood Fund (SELF) | \$39,619,925 |
| Mental Health and Substance Use Disorder | Additional Substance Use Disorder (SUD) Associated Programs | \$2,068,485 |
| (SUD) Support and Relief Fund For Adults | Mental Health and Substance Use Disorder (SUD) Support and Re | \$3,372,374 |
| Municipal & County COVID-19 Cost | County COVID-19 Cost Reimbursement Program | \$8,000,000 |
| Reimbursement Program | Municipal COVID-19 Cost Reimbursement Program | \$30,599,424 |
| New Hampshire Access To Justice Fund | Judicial Council Programs | \$1,553,345 |
| | Safer Courthouses Program | \$1,515,660 |
| New Hampshire Childcare Recovery and Stabili | New Hampshire Childcare Recovery and Stabilization Program (C | \$34,804,818 |
| New Hampshire COVID Community Support | New Hampshire COVID Community Support Program | \$477,291 |
| Program | Office of Child Advocate | \$12,135 |
| New Hampshire Economic Restart Fund | New Hampshire Chamber of Commerce Partnership Program | \$1,965,349 |
| | New Hampshire Economic Restart Fund | \$1,498,500 |
| | Stay Safe Public Service Announcement | \$199,869 |
| New Hampshire General Assistance & Preserva | New Hampshire General Assistance & Preservation (GAP) Fund | \$20,364,916 |
| New Hampshire Higher Education COVID-19 | Public Higher Education System Relief Program - CCSNH | \$8,008,178 |
| Response Fund | Public Higher Education System Relief Program - USNH | \$33,000,000 |
| | Safer Scholars - COVID-19 Campus Modification Program | \$8,073,669 |
| New Hampshire Internet Crimes Against Children Taskforce Grant | New Hampshire Internet Crimes Against Children Taskforce Grant | \$698,530 |
| New Hampshire Invest In the Future Fund | Education Enrichment Provider Program | \$1,476,286 |
| | Empowering Youth Program | \$3,368,964 |
| | Governor's Youth Council Program | \$703,120 |
| | Special Education Provider Fund | \$3,815,506 |
| | Support for ESL Remote Learning | \$586,237 |
| | Supporting Children In Care Program | \$475,500 |
| New Hampshire Veterans COVID-19 Relief and | New Hampshire Charities for Veterans Relief Program | \$777,624 |
| Support Fund | New Hampshire Veterans Homelessness and Mental Health Supp | \$4,000,000 |
| | NH Veterans COVID-19 Relief and Support Fund | \$3,000,000 |
| New Hampshire Volunteers COVID-19 Response Program | New Hampshire Volunteers COVID-19 Response Program | \$1,019,582 |
| NHES Summer Stipend Return to Work Program | NHES Summer Stipend Return to Work Program | \$2,500,000 |
| Nonprofit Emergency Relief Fund (NERF) | Nonprofit Emergency Relief Fund (NERF) | \$41,219,926 |

| Fund Name | Program Name | |
|---|--|-----------------|
| Raymond Sunview Grant | Raymond Sunview Grant | \$20,928 |
| Relief and Recovery - Unemployment Trust Fund | Relief and Recovery - Unemployment Trust Fund | \$50,000,000 |
| Secretary of State | Secretary of State | \$27,600 |
| Senior Center Relief | Senior Center Relief | \$203,397 |
| Shelter Relief Programs | Safer Spaces - COVID-19 Shelter Modification Program | \$12,910,350 |
| | Shelter Relief | \$309,671 |
| Snowmobile | Snowmobile | \$249,878 |
| Supplemental Public School Response Fund | Supplemental Public School Response Fund | \$44,426,845 |
| Virtual Learning Academy Support | Virtual Learning Academy Support | \$5,424,855 |
| | Total | \$1,183,106,763 |

* * * GOVERNOR'S OFFICE for EMERGENCY RELIEF & RECOVERY

Summary Outline

- Statutory Background and Guidance
- Fund Usage and Data
- Program Process
- Federal Recoupment Requirements
- CARES Act CRF Status
- Questions



Important Dates & Timeline

March 13, 2020 Governor Sununu Declares State of Emergency



March 27, 2020 CARES Act Signed Into Law



April 14, 2020

Governor Establishes GOFERR through Executive Order 2020-06

May 15, 2020

\$400M Main Street Relief Fund begins accepting applications

July 17, 2020

\$1B in CARES Act funds have been allocated towards relief programs



CARES Act Deadline Extended To December 31, 2021, GOFERR begins extending CARES Act programming

June 11, 2021 New Hampshire State of Emergency Expires

June 24, 2021

GOFERR begins opening Business and Healthcare Recoupment Relief Programs

December 31, 2021

CARES Act eligible-use period ends, funds cannot be allocated any longer

CARES Act At-A-Glance

 Since April, 2020, \$1.18B in CARES Act CRF funds have been expended

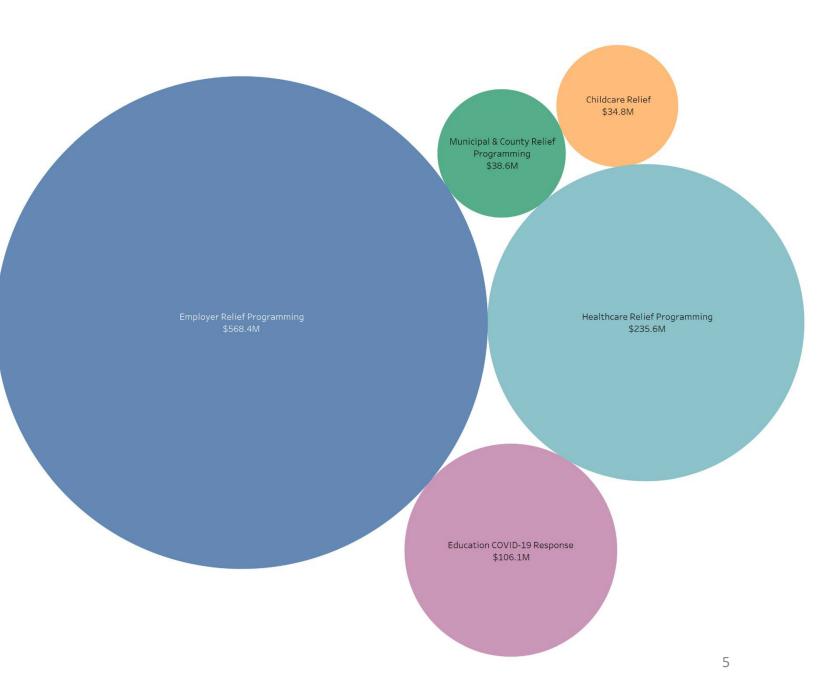
• Over 70 relief programs, and over 15,000 recipients

 Roughly half of CRF funds were invested in employertargeted relief



Snapshot

- \$568.4M for Employer Relief Programming
- \$235.6M for Healthcare Relief Programming
- \$106.1M for Education COVID-19 Response
- \$38.6M for Municipal & County Relief Programming
- \$34.8M for Childcare Relief Programming



Program Process

- I. Eligibility review
- II. Program definition
 - i. e.g., application design, review
- III. Technical assistance
- IV. Awards/monitoring
- V. Reporting

CARES Act CRF Status

Authorizations & Programs being closed out

• Including: Assessing final expenditures & Processing recouped funds

Waterfall

Remaining CARES Act funds go into NH Unemployment Trust Fund

Final process

- Federal reporting requirements remain
- Final closeout will continue through September 2022